

Parts Catalogue V2



The UK's leading Car Transporter Parts Specialist and Stockist since 1991

T: 01371 876 111

E: Sales@belletrailers.co.uk



Unit 6 Hoblongs Industrial Estate, Chelmsford Road, Great Dunmow, CM6 1JA

Phone: 01371 876111, Fax: 01371 875779

Email: Sales@belletrailers.co.uk



Disclaimer;

Manufacturers and other wholesalers part numbers, names and images used in this catalogue are for cross reference purposes only and do not imply anything about the origin or manufacturer of the products. © Belle Car Transporters and Specialised Trailers Limited.

Belle Trailers reserve the right to change the information in this catalogue at any time without prior notification. Images are for illustrative purposes only and products may vary in finish or other detail without affecting functionality.

WHAT WE DO

Belle Trailers is a specialist Car Transporter manufacturer based in Essex. We have 2 manufacturing sites, a 3 acre site in Gt Dunmow and a 3 acre site in Wethersfield (9 Miles from Gt Dunmow).



Established in 1991, Belle Trailers designs and builds a bespoke range of Car Transporters. Our range starts at a 1 car and goes through to an 8 Car Transporter which are designed and manufactured here onsite.

Our designs are ever evolving with constant innovation to suit the needs of both the major national operators and single person operators. See pages 16.0 - 16.6 for more information.





AFTER SALES

We offer a full range of aftersales services, from Ministry Inspections to LOLER's. All work is done in our fully equipped workshops here in Dunmow, including full MOT preparation and presentation facilities.

We can provide and administrate a maintenance schedule tailor made for an individual client's fleet or we can work with their existing service requirements.

The services we provide cover the whole range, from a routine engine service through to scheduled vehicle inspections and MOTs.











Belle's parts team have a vast knowledge of most types of transporter and hold a wide range of stock for spares and repairs for both car transporters and many other trailers.

If you need something give us a call, we are happy to help.

Tel: 01371 876111



















Belle Trailers are the only official supplier in the UK for ROLFO parts and Aftersales. We stock a large selection of parts for most ROLFO Transporters operating in the UK as well as providing full aftersales and warranty support.

Please call the office with your ROLFO Car Transporter chassis number and we will help to identify any parts you may need.










CONTENTS





T: 01371 876111 / E: Sales@belletrailers.co.uk











PNEUMATICS







01 AIR



BT0052

AIR CYLINDER WITH SPRING



BT2985

AIR CYLINDER NO SPRING



BT0013

PUSH BUTTON AIR VALVE



BT4673

AIR VALVE NO KNOB



BT4609

PUSH BUTTON RED



BT4610

PUSH BUTTON GREEN



BT4607

PUSH BUTTON YELLOW



BT4608

PUSH BUTTON BLACK



BT5491

RUBBER GAITOR



BT4492

AIR VALVE
3 POSITION WITH NEUTRAL



BT4493

AIR VALVE



BT2978

TOGGLE SWITCH



BT0002

16 TURN SUZI

1.0



BT0080

PRESSURE PROTECTION VALVE



BT4481

1/4" BSP CONTROL SILENCER



BT0692

PTO SWITCH







NYLON AIR PIPE (30 METRE)

BT0285 - 4MM BT0286 - 8MM BT0139 - 6MM BT0287 - 10MM



ELBOW PUSHFIT CONNECTOR

BT7677 - 4MM PIPE BT7678 - 8MM PIPE BT5367 - 6MM PIPE BT7679 - 10MM PIPE



ELBOW ADAPTOR

BT0009 - 4MM TO 1/8" BSP BT0292 - 4MM TO 1/4" BSP BT5365 - 6MM TO 1/8" BSP BT5366 - 6MM TO 1/4" BSP BT1653 - 8MM TO 1/8" BSP BT1710 - 8MM TO 1/4" BSP BT1892 - 10MM TO 1/8" BSP BT1851 - 10MM TO 1/4" BSP



BT0175

BULKHEAD CONNECTOR



R - 139365

PUSH BUTTON AIR VALVE - (ROLFO)



STRAIGHT PUSHFIT CONNECTOR

BT0090 - 4MM PIPE BT0115 - 10MM PIPE BT1777 - 12MM PIPE BT5361 - 6MM PIPE

BT0289 - 8MM PIPE



TEE PUSHFIT CONNECTOR

BT0295 - 4MM PIPE BT7680 - 8MM PIPE BT7681 - 10MM PIPE BT5362-6MM PIPE



STRAIGHT ADAPTOR

BT0298 - 4MM TO 1/8" BSP BT0293 - 4MM TO 1/4" BSP BT5363 - 6MM TO 1/8" BSP BT5364 - 6MM TO 1/4" BSP BT4623 - 8MM TO 1/8" BSP BT1820 - 8MM TO 1/4" BSP BT1891 - 10MM TO 1/8" BSP BT1852 - 10MM TO 1/4" BSP



R - 112333

AIR CYLINDER (ROLFO)



We stock many more ROLFO Parts. Call us for more details

T: 01371 876111 / E: Sales@belletrailers.co.uk



















VALVE BANKS

There are many different types of valve bank. Please call us with your Belle build number or details of your Car Transporter and we can advise which valve bank to order.









BT0653 HANDLE



BT0304 PIVOT BOX



BT0654 SPOOL COVER



BT0207 SPRING RETURN KIT



BT0303 GAITER



BT0146/1 SINGLE ACTING SPOOL



DOUBLE ACTING
SPOOL



MOTOR SPOOL

2.0 E 01374 075444 (5 Solor)



BT0665 OIL FILLER CAP & FILTER



BT1599 **PEAK TILT** HAND PUMP



BT0578 **ROTARY** FLOW DIVIDER



BT0305 HIGH PRESSURE **CARRY OVER**



BT0210 IN LINE RELIEF VALVE (32-2800 PSI)



BT0161/2 1/2" BSP BALL CHANGE OVER VALVE



BT3388 **HYDRAULIC TEST POINT**



BT2869 **BLANKING GRUB SCREW**



BT1890 **HYDRAULIC** OIL LEVEL GAUGE



BT2964 P/O CHECK VALVE



BT4971 FLOW DIVIDER



BT0305/3 OVER CENTRE VALVE



BT0305/4 HIGH PRESSURE **FILTER**



BT4667 BLUE HANDLE END



BT4668 **GREEN** HANDLE END



RED HANDLE END



BT4670 YELLOW HANDLE END



BLACK HANDLE END





BT4883
FILTER ELEMENT



BT4923FILTER ELEMENT



FILTER ELEMENT



BT4652 BLUE HANDLE END



BT4651 BLACK HANDLE END



BT4654 RED HANDLE END



YELLOW HANDLE END



BT4653 GREEN HANDLE END



BT2427
PIVOT BOX



BT2428
SPOOL COVER



BT4614

MAIN RELIEF VALVE



BT4613

ELECTRO PNEUMATIC

VALVE 24VDC



RELIEF VALVE CART



BT4552 SPOOL COVER



BT 4664 VALVE SLICE



BT4663 VALVE SLICE



PIVOT BOX

BT4665



ROFLO PARTS

PIVOT BOX WITH HANDLE

(120MM)



R - 127029 HAND PUMP



R - 127856 **VALVE HANDLE**



R - 129391 **DIVERTER VALVE**



R - 129433 FLOW DIVIDER



R - 712046 OIL FILTER



R - 712036 HIGH PRESSURE FILTER



R - 712044 **FILTER HOUSING**



R - 132054 **CRANKED DECK 11 HANDLE**



We stock many more **ROLFO Parts.** Call us for more details



R - 709361 **PIVOT BOX**





CHAIN PIPE GUARD

BT5377 - 19 LINK	BT5371 - 36 LINK
BT5372 - 28 LINK	BT5373 - 40 LINK
BT5375 - 30 LINK	BT5376 - 48 LINK

^{*}VARIOUS OTHER SIZES AVAILABLE, PLEASE CALL US FOR MORE INFO.



QUICK RELEASE COUPLING CARRIER

BT3006 - 1/4"BSP	BT3009 - 3/4"BSP
BT3007 - 3/8"BSP	BT3010 - 1"BSP
BT3008 - 1/2"BSP	



HYDRAULIC 2 WIRE HOSE

BT3000 - 1/4"BSP	BT3003 - 5/8"BSP
BT3001 - 3/8"BSP	BT3004 - 3/4"BSP
BT3002 - 1/2"BSP	B3005 - 1" BSP



BONDED WASHER

BT3011 - 1/4"BSP	BT3014 - 3/4"BSP
BT3012 - 3/8"BSP	BT3015 - 1"BSP
BT3013 - 1/2"BSP	



QUICK RELEASE COUPLING PROBE

BT0155 - 1/4"	BT0159 - 3/4"
BT0156 - 3/8"	BT0160 - 1"
BT0157 - 1/2"	BT0579 - 1 1/4"
BT0158 - 5/8"	



BSP X BSP MALE/MALE ADAPTORS

BT3016 - 1/8 BSP x 1/8 BSP	BT3017 - 1/8 BSP x 1/4 BSP
BT3018 - 1/8 BSP x 3/8 BSP	BT3019 - 1/8 BSP x 1/2 BSP
BT3020 - 1/4 BSP x 1/4 BSP	BT3021 - 1/4 BSP x 3/8 BSP
BT3022 - 1/4 BSP x 1/2 BSP	BT3023 - 1/4 BSP x 5/8 BSP
BT3024 - 1/4 BSP x 3/4 BSP	BT3025 - 1/4 BSP x 1 BSP
BT3026 - 1/4 BSP x 1 1/4 BSP	BT3027 - 1/4 BSP x 1 1/2 BSP
BT3028 - 1/4 BSP x 2 BSP	BT3029 - 3/8 BSP x 3/8 BSP
BT3030 - 3/8 BSP x 1/2 BSP	BT3031 - 3/8 BSP x 5/8 BSP
BT3032 - 3/8 BSP x 3/4 BSP	BT3033 - 3/8 BSP x 1 BSP
BT3034 - 3/8 BSP x 1 1/4 BSP	BT3035 - 3/8 BSP x 1 1/2 BSP
BT3036 - 1/2 BSP x 1/2 BSP	BT3037 - 1/2 BSP x 5/8 BSP
BT3038 - 1/2 BSP x 3/4 BSP	BT3039 - 1/2 BSP x 1 BSP
BT3040 - 1/2 BSP x 1 1/4 BSP	BT3041 - 1/2 BSP x 1 1/2 BSP
BT3042 - 1/2 BSP x 2 BSP	BT3043 - 5/8 BSP x 5/8 BSP
BT3044 - 5/8 BSP x 3/4 BSP	BT3045 - 5/8 BSP x 1 BSP
BT3046 - 5/8 BSP x 1 1/4 BSP	BT3047 - 3/4 BSP x 3/4 BSP
BT3048 - 3/4 BSP x 1 BSP	BT3049 - 3/4 BSP x 1 1/4 BSP
BT3050 - 3/4 BSP x 1 1/2 BSP	BT3051 - 3/4 BSP x 2 BSP
BT3052 - 1 BSP x 1 BSP	BT3053 - 1 BSP x 1 1/4 BSP
BT3054 - 1 BSP x 1 1/2 BSP	BT3055 - 1 BSP x 2 BSP
BT3056 - 1 1/4 BSP x 1 1/4 BSP	BT3057 - 1 1/4 BSP x 1 1/2 BSP
BT3058 - 1 1/4 BSP x 2 BSP	BT3059 - 1 1/4 BSP x 2 1/2 BSP
BT3060 - 1 1/2 x 1 1/2 BSP	BT3061 - 1 1/2 BSP x 1 3/4 BSP
BT3062 - 1 1/2 BSP x 2 BSP	BT3063 - 1 1/2 BSP x 2 1/2 BSP
BT3064 - 1 3/4 BSP x 1 1/2 BSP	BT3065 - 1 3/4 BSP x 2 BSP
BT3066 - 2 BSP x 2 BSP	BT3067 - 2 1/2 BSP x 2 BSP
BT3068 - 2 1/2 BSP x 2 1/2 BSP	BT3069 - 2 1/2 BSP x 3 BSP
BT3070 - 3 BSP x 3 BSP	BT3071 - 2 BSP x 3 BSP
BT3072 - 1 3/4 BSP x 1 3/4 BSP	



BT3152 - 1/8 BSP x 1/8 BSP	BT3158 - 3/4 BSP x 3/4 BSP
BT3153 - 1/4 BSP x 1/4 BSP	BT3159 - 1 BSP x 1 BSP
BT3154 - 3/8 BSP x 3/8 BSP	BT3160 - 1 1/4 BSP x 1 1/4 BSP
BT3155 - 1/2 BSP x 3/8 BSP	BT3161 - 1 1/2 BSP x 1 1/2 BSP
BT3156 - 1/2 BSP x 1/2 BSP	BT3162 - 2 BSP x 2 BSP
BT3157 - 5/8 BSP x 5/8 BSP	











GREASE NIPPLES

BT1223 - 1/8" BSP STRAIGHT	BT7126 - 1/8" BSP 45°
BT0903 - 1/4" STRAIGHT	BT4391 - M6 45°
BT1127 - M6 STRAIGHT	BT1127/1 - M6 90°
BT2023 - M8 STRAIGHT	BT4392 - M8 45°



BT7002 1/2" MALE STRAIGHT HOSE END



FEMALE SWEPT 90° HOSE END

BT7022 - 1/4"	BT7026 - 3/4"
BT7023 - 3/8"	BT7027- 1 "
BT7024 - 1/2"	



FEMALE STRAIGHT HOSE END

BT7006 - 1/4"	BT7010 - 3/4"
BT7007 - 3/8"	BT7011 - 1 "
BT7008 - 1/2"	



FEMALE SWEPT 45° HOSE END

BT7016 - 1/4"	BT7020 - 3/4"
BT7017 - 3/8"	BT7021- 1 "
BT7018 - 1/2"	



FEMALE COMPACT 90° HOSE END

BT7029 - 1/4"	BT7033 - 3/4"
BT7030 - 3/8"	BT7034- 1 "
BT7031 - 1/2"	



BSP X BSP MALE/FEMALE ADAPTORS

BT3102 - 1/8 BSP x 1/8 BSP	BT3137 - 1 BSP x 1 1/4 BSP	BT3121 - 1/2 BSP x 1 BSP
BT3104 - 1/8 BSP x 3/8 BSP	BT3139 - 1 1/4 BSP x 1/2 BSP	BT3123 - 5/8 BSP x 1/2 BSP
BT3106 - 1/4 BSP x 1/8 BSP	BT3141 - 1 1/4 BSP x 1 BSP	BT3125 - 5/8 BSP x 3/4 BSP
BT3108 - 1/4 BSP x 1/2 BSP	BT3143 - 1 1/4 BSP x 1 1/2 BSP	BT3128 - 3/4 BSP x 1/2 BSP
BT3110 - 3/8 BSP x 1/8 BSP	BT3145 - 1 1/2 BSP x 1 BSP	BT3130 - 3/4 BSP x 3/4 BSP
BT3112 - 3/8 BSP x 3/8 BSP	BT3147 - 1 1/2 BSP x 1 1/2 BSP	BT3132 - 3/4 BSP x 1 1/4 BSP
BT3114 - 3/8 BSP x 5/8 BSP	BT3149 - 2 BSP x 1 1/4 BSP	BT3134 - 1 BSP x 3/8 BSP
BT3116 - 1/2 BSP x 1/4 BSP	BT3151 - 2 BSP x 2 BSP	BT3136 - 1 BSP x 1 BSP
BT3118 - 1/2 BSP x 1/2 BSP	BT3103 - 1/8 BSP x 1/4 BSP	BT3138 - 1 BSP x 1 1/2 BSP
BT3120 - 1/2 BSP x 3/4 BSP	BT3105 - 1/4 BSP x 1/4 BSP	BT3140 - 1 1/4 BSP x 3/4 BSP
BT3122 - 5/8 BSP x 3/8 BSP	BT3107 - 1/4 BSP x 3/8 BSP	BT3142 - 1 1/4 BSP x 1 1/4 BSP
BT3124 - 5/8 BSP x 5/8 BSP	BT3109 - 1/4 BSP x 3/4 BSP	BT3144 - 1 1/4 BSP x 2 BSP
BT3127 - 3/4 BSP x 3/8 BSP	BT3111 - 3/8 BSP x 1/4 BSP	BT3146 - 1 1/2 BSP x 1 1/4 BSP
BT3129 - 3/4 BSP x 5/8 BSP	BT3113 - 3/8 BSP x 1/2 BSP	BT3148 - 1 1/2 BSP x 2 BSP
BT3131 - 3/4 BSP x 1 BSP	BT3115 - 3/8 BSP x 3/4 BSP	BT3150 - 2 BSP x 1 1/2 BSP
BT3133 - 1 BSP x 1/2 BSP	BT3117 - 1/2 BSP x 3/8 BSP	
BT3135 - 1 BSP x 3/4 BSP	BT3119 - 1/2 BSP x 5/8 BSP	

BSP X BSP FEMALE/FEMALE SWIVEL ADAPTORS

BT3073 - 1/8 BSP x 1/8 BSP	BT3094 - 1 BSP x 1/2 BSP
BT3075 - 1/8 BSP x 3/8 BSP	BT3095 - 1 BSP x 1 BSP
BT3077 - 1/4 BSP x 3/8 BSP	BT3096 - 1 BSP x 1 1/4 BSP
BT3079 - 3/8 BSP x 3/4 BSP	BT3097 - 1 BSP x 1 1/2 BSP
BT3081 - 1/2 BSP x 1/4 BSP	BT3098 - 1 1/4 x 1 1/4 BSP
BT3083 - 1/2 BSP x 1/2 BSP	BT3099 - 1 1/4 x 1 1/2 BSP
BT3085 - 1/2 BSP x 3/4 BSP	BT3100 - 1 1/2 x 1 1/2 BSP
BT3086 - 5/8 BSP x 1/4 BSP	BT3101 - 2 BSP x 2 BSP
BT3087 - 5/8 BSP x 3/8 BSP	BT3074 - 1/8 BSP x 1/4 BSP
BT3088 - 5/8 BSP x 5/8 BSP	BT3076 - 1/4 BSP x 1/4 BSP
BT3089 - 5/8 BSP x 1 BSP	BT3078 - 3/8 BSP x 3/8 BSP
BT3090 - 3/4 BSP x 1/4 BSP	BT3080 - 3/8 BSP x 1 BSP
BT3091 - 3/4 BSP x 5/8 BSP	BT3082 - 1/2 BSP x 3/8 BSP
BT3092 - 3/4 BSP x 3/4 BSP	BT3084 - 1/2 BSP x 5/8 BSP
BT3093 - 3/4 BSP x 1 BSP	





MALE/FEMALE/MALE TEE PIECE



BT3226 - 1/8 BSP	BT3227 - 1/4 BSP
BT3228 - 3/8 BSP	BT3229 - 1/2 BSP
BT3230 - 5/8 BSP	BT3231 - 3/4 BSP
BT3232 - 1 BSP	
BT3233 - 1/2 BSP x 1/2 BSP x 1/4 BSP	
BT3234 - 1/2 BSP x 1/2 BSP x 3/8 BSP	

MALE/FEMALE/FEMALE TEE PIECE



BT3235 - 1/8 BSP	BT3236 - 1/4 BSP
BT3237 - 3/8 BSP	BT3238 - 1/2 BSP
BT3239 - 5/8 BSP	BT3240 - 3/4 BSP
BT3241 - 1 BSP	

BSP FEMALE/FEMALE 90° ELBOW



BT3226 - 1/8 BSP	BT3227 - 1/4 BSP
BT3228 - 3/8 BSP	BT3229 - 1/2 BSP
BT3230 - 5/8 BSP	BT3231 - 3/4 BSP
BT3232 - 1 BSP	
BT3233 - 1/2 BSP x 1/2 BSP x 1/4 BSP	
BT3234 - 1/2 BSP x 1/2 BSP x 3/8 BSP	

BSP MALE/MALE 90° ELBOW



BT3252 - 1/4 BSP x 1/4 BSP	BT3253 - 1/4 BSP x 3/8 BSP
BT3254 - 3/8 BSP x 3/8 BSP	BT3255 - 3/8 BSP x 1/2 BSP
BT3256 - 1/2 BSP x 1/2 BSP	BT3257 - 1/2 BSP x 3/4 BSP
BT3258 - 5/8 BSP x 5/8 BSP	BT3259 - 3/4 BSP x 3/4 BSP
BT3260 - 3/4 BSP x 1 BSP	BT3261 - 1 BSP x 1 BSP
BT3262 - 1 1/2 BSP x 1 1/2 BSP	BT3263 - 2 BSP x 2 BSP



FEMALE/FEMALE/MALE ON BRANCH TEE PIECE

BT3219 - 1/4 BSP	BT3220 - 3/8 BSP
BT3221 - 1/2 BSP	BT3222 - 5/8 BSP
BT3223 - 3/4 BSP	BT3224 - 1 BSP
BT3225 - 1 1/4 BSP	

BSP MALE/FEMALE 90° ELBOWS



BT3273 - 1/4 BSP x 1/4 BSP	BT3274 - 3/8 BSP x 3/8 BSP
BT3275 - 1/2 BSP x 1/2 BSP	BT3276 - 5/8 BSP x 5/8 BSP
BT3277 - 3/4 BSP x 3/4 BSP	BT3278 - 1 BSP x 1 BSP
BT3279 - 1 1/2 BSP x 1 1/2 BSP	BT3280 - 2 BSP x 2 BSP
BT3281 - 1/4 BSP x 3/8 BSP	BT3282 - 3/8 BSP x 1/2 BSP
BT3283 - 3/4 BSP x 1 BSP	

BSP SOLID PLUGS



BT3299 - 1/8 BSP	BT3300 - 1/4 BSP
BT3301 - 3/8 BSP	BT3302 - 1/2 BSP
BT3303 - 5/8 BSP	BT3304 - 3/4 BSP
BT3305 - 1 BSP	BT3306 - 11/4BSP
BT3307 - 1 1/2 BSP	BT3308 - 2 BSP



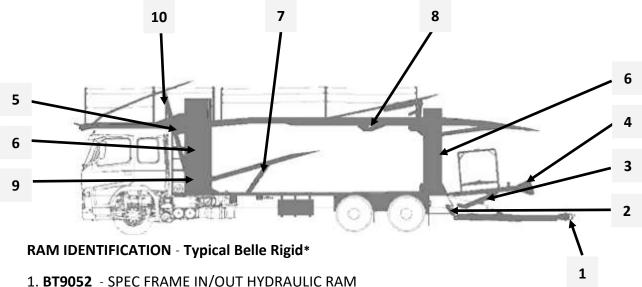
FEMALE / FEMALE / FEMALE TEE PIECE

BT3194 - 1/4"	
BT3195 - 3/8"	
BT3196 - 1/2"	



MALE / MALE / MALE TEE PIECE

BT3173 - 1/4"	BT3176 - 3/4"
BT3174 - 3/8"	BT3184 - 1/2" X 1/2" X 1/4"
BT3175 - 1/2"	BT3189 - 3/4" X 3/4" X 1/2"



- 2. BT9053 SPEC FRAME UPDOWN HYDRAULIC RAM
- 3. BT0452 BEAVER TAIL UPDOWN HYDRAULIC RAM
- 4. BT2268 BEAVER TAIL IN/OUT HYDRAULIC RAM

5. BT0451 - PEAK TILT HYDRAULIC RAM

- 6. BT1559 1017C/C or BT0619 1143C/C or BT2309 1143C/C PILLAR RAM
- 7. BT5142 715C/C STRUT RAMS
- 8. BT0450 8 CAR HYDRAULIC RAM
- 9. BT2900 KICK UP FRONT HYDRAULIC RAM
- 10. BT2308 1546C/C or BT5147 1346C/C STRUT RAM

* Illustrations are for guideline purposes only. Not all Belle vehicles are the same. Please contact the parts office with your 3 digit Belle build number, which can be found on the near side front pillar, so that we can identify the rams used on your vehicle.





Now made from stainless steel & then chromed over to stop rust.





Belle Hydraulics was formed in 1995 by Belle Trailers and manufacture onsite in Dunmow, Essex.

If you require a ram for a different vehicle than those shown, or for a conversion you wish to make, we can make them to order. You will need to be able to quote the details as per the diagram below.

The company:

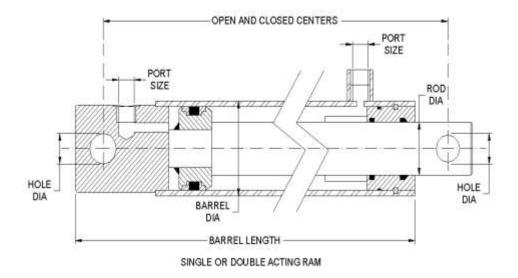
- Manufacturers new hydraulic cylinders.
- Refurbish existing cylinders where replacing the seals, replacing the rod or renewing the outer casing.
- Modifies cylinders for clients' specific requirements.

We can supply:

• Made up hose kits - produce emergency replacement hoses on site for any breakdowns.

We have fully equipped hydraulics shop holding:

 Hydraulic hose - Hose ends - Adaptor - QRC couplings - Pneumatic fittings - Tube - Selection of Morris lubricants.









ELECTRICAL

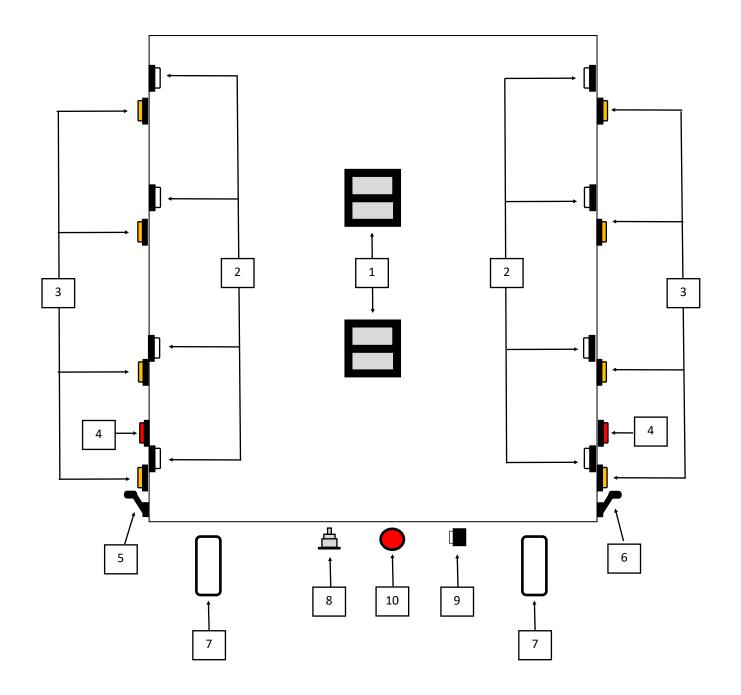








TYPICAL BELLE RIGID LIGHTS









LOAD LIGHT









OR













OTHER BELLE LIGHTS



BT1972 RED LENS



BT1515 LED SIDE MARKER



BT1518
LED MARKER LENS



BT4528
LED RED MARKER



BT3539
REAR CLUSTER LENS



BT3517


REAR CLUSTER LIGHT



BT5488/1

VAN CARRIER REAR LIGHT

L/H



BT5488/2 VAN CARRIER REAR LIGHT R/H



BT5488/4 PLUG KIT



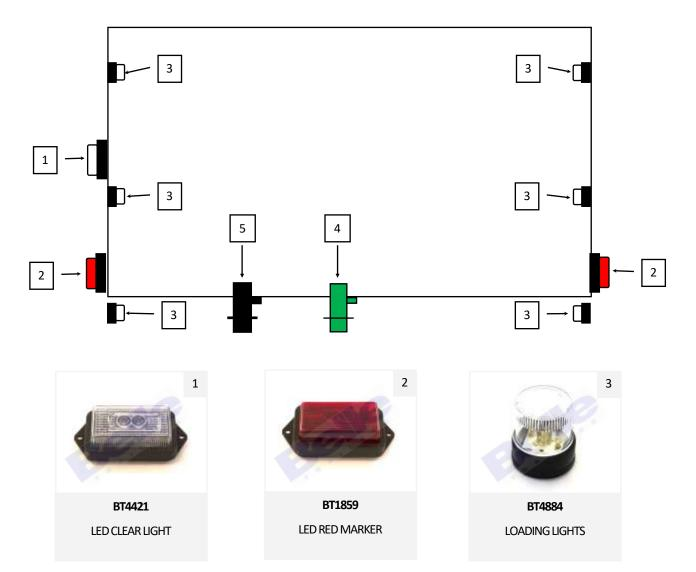
BT4585/6
LED LOADING LIGHT



MINI WORK LIGHT LED



UNIT LIGHTS - TYPICAL +11



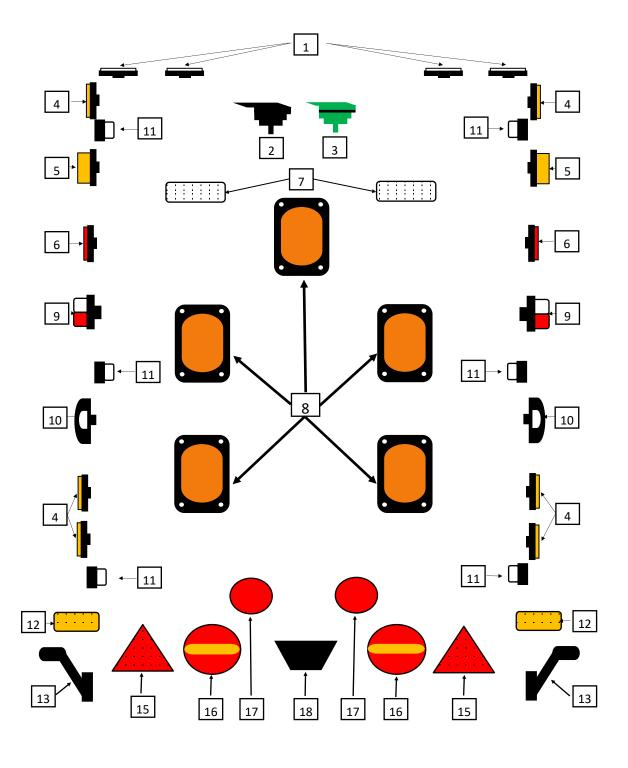




T: 01371 876111 / E: Sales@belletrailers.co.uk



TRAILER LIGHTS—TYPICAL +11



ELECTRIC


5

BT4828

BT0810

LENS

13





LED STALK LIGHT



BT0785 TRIANGLE REFLECTOR



BT4569 LED HAMBURGER LIGHT



BT4585 LED FOG LIGHT



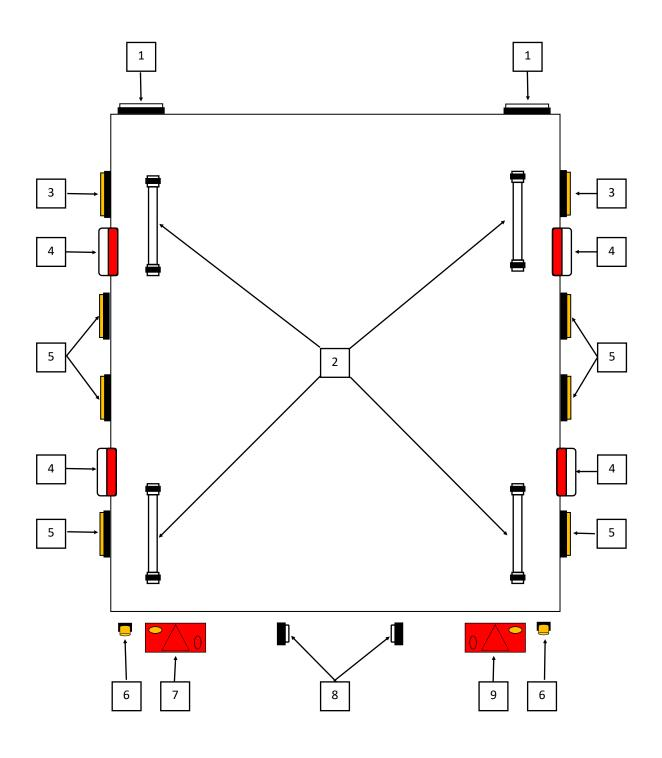
BT5415

BT4719 No. PLATE LIGHT

3.5



UNIT LIGHTS—TYPICAL EHR 300
























03 ELECTRICAL



BT1308
INDICATOR LENS



BT1309 FOG LENS



BT1717TWIN REAR LENS



BT4404

AMBER REFLECTOR



BT0783

AMBER SIDE MARKER



BT1498

AMBER SIDE LENS



BT3958

AMBER LIGHT



BT2744

MARKER LENS
GREEN



BT1494 CLEAR LENS



BT1492 RED LENS



RED LED MARKER



BT4587

LED AMBER SIDE MARKER



BT4588

LED FRONT LIGHT



ELECTRIC



BT2910 **REAR FOG LIGHT**



BT0811 HAMBURGER LIGHT



BT2932 AMBER LENS



BT1976 **CLEAR LENS**



BT0805 MARKER LIGHT



BT0781 **CLEAR LENS**



BT1496 **REAR STOP** No. PLATE LENS




BT4402 LENS





BT1501 **RUBBER JUNCTION BOX**



JUNCTION BOX SINGLE HEIGHT

BT0815



TERMINAL JUNCTION BOX



LECTRICAL







5 AMP BLADE FUSE

BT0891 10 AMP BLADE FUSE

BT0894 15 AMP BLADE FUSE

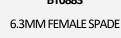






BT0896 **FEMALE BULLET CONNECTOR**

BT0897 4.8MM FEMALE **SPADE**











BT4506 YELLOW HEAT SHRINK CONNECTOR

BT4507 **RED HEAT SHRINK CONNECTOR**

BT4508 **BLUE HEAT SHRINK** CONNECTOR

BT4504/1 **BATTERY MASTER SWITCH**



BULB HOLDER

BT4408



BULB HOLDER

BT1722

BULB HOLDER







BT4410 BULB HOLDER



BT4411BULB HOLDER



BT1819
2 CORE CABLE GROMMET



BT3602 PLASTIC KNOB



BT0892

PVC INSULATING TAPE
SELF ADHESIVE



SPIRAL WRAP

BT2490 - 1.5MM I/D 3.0MM O/D BT2492 - 3.0MM I/D 5.0MM O/D BT2491 - 12.0MM I/D 14.0MM O/D BT2495 - 13.0MM I/D 20.0MM O/D



CABLE TIES

BT0910 - 100 X 2.5MM BT0914 - 200 X 4.8MM BT0920 - 295 X 4.8MM BT0923 - 385 X 4.8MM BT0925 - 390 X 7.6MM





ROLFO LIGHTS



R-135198 FOG LIGHT



R-702031 - LEFT HAND STALK LIGHT R-702036 - RIGHT HAND STALK LIGHT



R-136419 SHORT STALK LIGHT



R-136350 AMBER SIDE MARKER



R-702011 WHITE FRONT MARKER



R-136418 **LED LOADING** LIGHT



R-136517 **LED LOADING** LIGHT



We stock many more **ROLFO Parts.** Call us for more details



R-136191 **RED PILLAR**



R-136219 WHITE PILLAR



R-136503 RED - LED REAR **PILLAR LIGHT**



R-136504 WHITE - LED REAR PILLAR LIGHT



R-136282/1 **SWITCH HOUSING**



R-136282/2 **EMERGENCY STOP BUTTON**



R-136282/3 **EMERGENCY STOP BUTTON CONNECTOR**



3 POSITION SWITCH







R-135335/1 START STOP PLUG KIT



R-135335

START STOP SWITCH



R-136433 - 4 FUNCTION LIGHT **R-712056** - 3 FUNCTION LIGHT



We stock many more ROLFO Parts. Call us for more details





UltraSafe Lithium Jump Starters

Safe, powerful jump starting.

Designed for most vehicles including ATVs, lawn mowers, motorcycles, cars, trucks, boats, RVs, tractors, equipment, and more. The new, more powerful models are for diesel and high-displacement engines, but are still safe on engines of all sizes.









<







RESTRAINT







04 RESTRAINT



CLAW STRAPS

MADE TO ORDER

50 MM **BT0333** - 2 METRE

BT2455 - 3 METRE

BT2990 - 3.5 METRE

BT2987 - 4 METRE

BT2987/4 - 5 METRE

BT2987/3 - 6 METRE

BT2987/2 - 8 METRE

BT2987/1 - 10 METRE

35 MM

BT0333 - 2 METRE

BT2903 - 3 METRE

BT2992 - 4 METRE



SWIVEL 'T' HOOK STRAPS

50 MM **BT0331** - 2 METRE

4.0

BT0323 - 2.5 METRE

BT2456 - 3.5 METRE

BT2988 - 4 METRE

35 MM

BT0381 - 2 METRE

BT0422 - 3 METRE

BT2991 - 4 METRE



BT0542 WHEEL STRAP LOOP BRACE TYPE ASSEMBLY

(C/W MOBILE, 3MTR CLAW HOOK & BRACE STRAP)

REPLACEMENT PARTS; BT0324 MOBILE, BT2486 LOOP BRACE STRAP, BT2455 3MTR CLAW HOOK



BT2983 WHEEL STRAP BECKET EYE TYPE ASSEMBLY

(C/W MOBILE, 3 MTR CLAW HOOK & BECKET STRAP)

REPALCEMENT PARTS; BT0324 MOBILE, BT0382 BECKET EYE STRAP, BT2455 3MTR CLAW HOOK



BT3659 WHEEL STRAP WITH GRIP BLOCKS ASSEMBLY

(C/W MOBILE, 3MTR CLAW HOOK, 3 X GRIP BLOCKS, 2 X DIVERTERS)

REPLACEMENT PARTS; BT0324 MOBILE, BT2455 3MTR CLAW HOOK, BT4326 NYLON GRIP BLOCK, BT3455 BENT CLAW DIVERTER



BT4566 - 35MM OVERWHEEL STRAP ASSEMBLY

(C/W MOBILE, 3MTR CLAW STRAP, 2X BENT CLAW DIVERTER, WEAR SLEEVE)

REPLACEMENT PARTS; BT0379 MOBILE, BT2903 3MTR CLAW STRAP, 2 X BENT CLAW DIVERTER, BT5217 WEAR SLEEVE

BT4566/6 - 50MM OVER WHEEL STRAP ASSEMBLY

(C/W MOBILE, 3.5MTR CLAW STRAP, 2X BENT CLAW DIVERTER, WEAR SLEEVE)

REPLACEMENT PARTS; BT0324 MOBILE, BT2990 3.5MTR CLAW STRAP, BT3455 X 2 BENT CLAW DIVERTER, BT5440 WEAR SLEEVE



K

4.1

T: 01371 876111 / E: Sales@belletrailers.co.uk

04 RESTRAINT



BT1270 50MM 2.5MTR TOWING



50MM AXLE STRAP



BT0382 50MM BECKET EYE STRAP



BT2486
50MM
WHEEL STOP BRACE



BT0384
35MM
WEBBING LOOP



Y STRAP (SPEC FRAME)



BT5218/1Y STRAP



50MM CENTRE PULL



BT0325/125MM MOBILE C/W



BT0325



BT0324



50MM W/H RATCHET



BT3685 - 35MM MOBILE TAIL
BT0393 - 50MM MOBILE TAIL



BT5489 - 50MM PEAK WHEEL STRAP **BT5489/1** - 35MM PEAK WHEEL STRAP



BT0379 35MM RATCHET ONLY



50MM RATCHET ONLY



BT0328

50MM

W/H RATCHET ONLY



50MM CLAW DIVERTER



BT3455

50MM

BENT CLAW DIVERTER



BT0433L L/H STAP BOLLARD



BT0433RR/H STRAP BOLLARD



BT1417/1

BOLT ON
CLAW DIVERTER



BT4326 NYLON GRIP BLOCK



BT5217 35MM WEAR SLEEVE (WITHOUT KADAR)



BT544050MM
SOFT WEAR SLEEVE



BT0170L L/H CHAIN BOLLARD



BT0170R R/H CHAIN BOLLARD



BT0180BOLLARD BRACKET

04 RESTRAINT



BT4094BUTTON SCREW



BT0312L - L/H BOLLARD PAWL
BT0312R - R/H BOLLARD PAWL



BT1088
PAWL COLLAR



M16 NYLOC NUT



BT1952M16 X 40
BOLT



BT1791 BOLLARD SPRING



STD WINCH BAR



BT2880

KNURLED WINCH BAR
(ENDS)



BT0537 STRAP ADAPTOR



BT1901 - 5FT RESTRAINT CHAIN
BT1902 - 8FT RESTRAINT CHAIN



LASHING RING (BOLT ON)




BT0751/1 LASHING RING (BOLT ON)



BT0751

LASHING RING
(WELDABLE)



BT0112 ELIPTICAL COLLAR





BT4430 UNIVERSAL WHEEL CHOCK (395 O/L)



BT4994 PLATE



BT4955 BRACKET



BT4993 NYLON SPACER



BT4996 NYLON STRIP



BUTTON HEAD BOLT BT4997 - M10 X 40 BT4999 - M12 X 45



BT4998
COUNTERSUNK BOLT



NYLOC NUT

BT4112 - M6

BT4144 - M10

BT4123 - M12



BT0294/1
PEAK OVERWHEEL
STRAP BRACKET



BT3443
2 TONNE
SNATCH BLOCK



BT5140 SPEC FRAME SAFETY CHAIN



BT0054 - 4" CHAIN RING

BT1971 - 3" CHAIN RING

BT0055 - 5" CHAIN RING

BT0478 - 6" CHAIN RING



BT5140/1
1.5M 'BROTHERS' CHAINS













BT0694
HAMMER PAWL



BT0694/1
HAMMER PAWL
FOR STRUT RAM



BT0697 R/H PAWL SPRING



BT1595 L/H PAWL SPRING



PAWL BUSH



PAWL PIVOT BAR



BT0683

NYLON LIFTING BUSH



BT0684

NYLON LIFTING

WASHER



BT0668

FULL HEIGHT
SLIDE BLOCK



BT0698
YOKE ASSEMBLY



BT0311PULLEY WHEEL



PULLEY PIN



TOP PULLEY PIN



BT0711PULLEY BEARING



RAM END COLLAR



BT0714/A
CLEVIS WASHER



CLEVIS ASSEMBLY





BT0708 CIRCLIP



BT4178/1
CHAIN ANCHOR NUT



BT0717 CHAIN ANCHOR



BT0599
RETAINING WASHER



BT0718
CHAIN ANCHOR PIN



BT0092 GREASE NIPPLE



LIFT NUT HOUSING



BT0031 CHAIN LUBE



LIFT CHAIN

 BT4277 - 3543MM
 BT5263 - 5500MM

 BT4477 - 3760MM
 BT5361 - 5792MM

 BT5261 - 4858MM
 BT3792 - 6400MM

* OTHER SIZES AVAILABLE



BT5147P—RACK BAR PROFILE



BT0684

NYLON LIFTING

WASHER



BT1137 GEAR BOX WHEEL



NYLON LIFTING BUSH



T: 01371 876111 / E: Sales@belletrailers.co.uk



BT1313 **GEARBOX BEARING**



BT5456 **PULLEY WHEEL**



BT1317 STAR WASHER



BT4116 $M6 \times 20 \, BOLT$



BT1131 **SHORT SHAFT ASSEMBLY**



BT1132 **MEDIUM SHAFT ASSEMBLY**



BT1133 LONG **SHAFT ASSEMBLY**



ROUND GASKET









BT1143 **SHORT BRONZE BUSH**



BT1311 LONG **BRONZE BUSH**



BT1315 **GEARBOX SEAL**







BT2140

DRIVER
GEARBOX KIT



BT2141

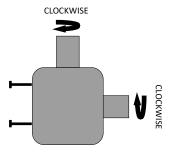
DRIVEN
GEARBOX KIT

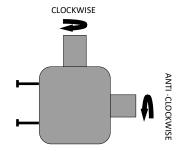


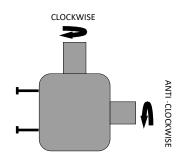
GEARBOX KIT L/H (MOTOR IN MIDDLE)



BT4711GEARBOX KIT
R/H (MOTOR IN MIDDLE)









BT1105

DRIVEN OR L/H
REAR MOUNT GEARBOX



DRIVER REAR MOUNT GEARBOX



R/H REAR MOUNT GEARBOX



VICKERS COIL



VICKERS VALVE (SCREW)

BT5269



BT5270
VICKERS VALVE
(RAM)



COIL

RANGE OF CROSS SHAFTS





BT4696

MOTOR

MOUNTING BRACKET



BT0399 HYDRAULIC MOTOR (S/ENDED)



BT4698 HYDRAULIC MOTOR (D/ENDED)



BT0403 LEADSCREW CONNECTOR



BT4661 FINE COUPLING (13 SPLINE)



BT4695
KEYED COUPLING



BT1381 COURSE COUPLING (6 SPLINE)



BT1382
FINE COUPLING
(16 SPLINE)



BT4708

SPIDER
(HUB/COUPLING)



BT4705 6 SPLINE HUB/COUPLING



BT4706 13 SPLINE HUB/COUPLING



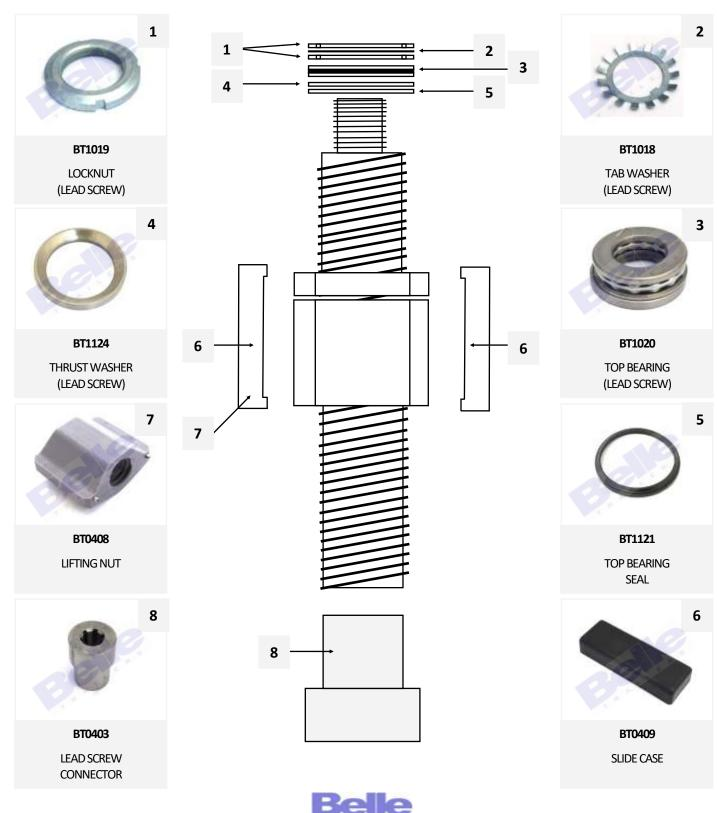
BT4707 KEYED HUB/COUPLING



BT4201 - ROLL PIN M5 X 40 **BT4230** - ROLL PIN M8 X 40



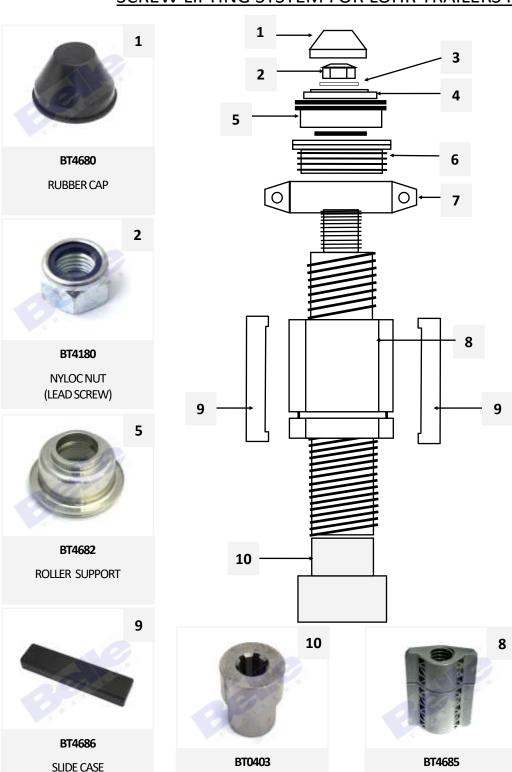
SCREW LIFTING SYSTEM FOR LOHR TRAILERS PRE 2004



5.6

T: 01371 876111 / E: Sales@belletrailers.co.uk

SCREW LIFTING SYSTEM FOR LOHR TRAILERS POST 2004



LEADSCREW CONNECTOR

(TALL)



5.7

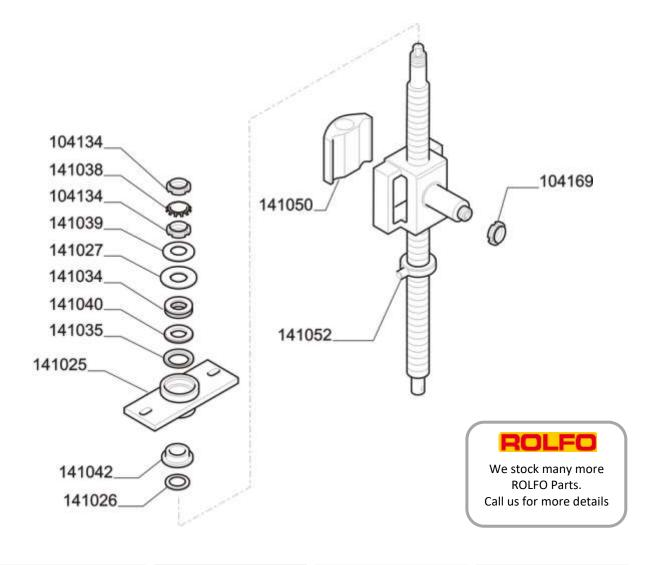


T: 01371 876111 / E: Sales@belletrailers.co.uk

LIFTING NUT

(TALL)

ROLFO SCREW SYSTEM





LOCK NUT



R - 141038

TAB WASHER



R - 141039 **WASHER**



R - 141027 **WASHER**



R - 141040

SEAL



R - 141025

BEARING HOUSING



R - 141042

BUSH



R - **141034** - BEARING

R - 141035 - SEATING RING

 \boldsymbol{R} - $\boldsymbol{141034/1}$ - Bearing & Seating Ring Kit



R - 141026

WASHER



R - 141050

LIFT NUT



R - 141033

SLIDE BLOCK



R - 141052

SAFETY STOP



R - 104169

NUT



R - 141031

GEARBOX CROSS SHAFT
CONNECTOR



R - **141032**

GEARBOX LEADSCREW CONNECTOR



T: 01371 876111 / E: Sales@belletrailers.co.uk







NYLON







06 NYLON



BT0668

FULL HEIGHT
SLIDE BLOCK



BT4369
INSPECTION COVER



BT0680 SPEC PIN BUSH



BT0948
FRONT DECK ROLLER



BT067145MM DECK ROLLER



BT067257MM DECK ROLLER



BT1552 TOP HAT



BT0683 LIFT BLOCK BUSH



BT0684
LIFT BLOCK WASHER



BT4992 SLIDE BLOCK



BT5346

SCISSOR ARM
SLIDE BLOCK (TE)



BT4880
TOP DECK REAR ROLLER
(TE)



WHALE DECK ROLLER

6.0



BT5220 NYLON LIFT



CIRCLIP



RETAINING WASHER



06 NYLON



BT4993 NYLON SPACER (TE)



BT4996

NYLON RUBBING STRIP

(TE) 95CM LONG



R-141050 LIFT NUT (ROLFO)



R-141033 SLIDE CASE (ROLFO)



R-197630 SLIDE BLOCK (ROLFO)



BT4685 LIFT NUT (TALL) LOHR



BT4686

SLIDE CASE (TALL)

LOHR



BT0408 LIFT NUT LOHR



BT0409 SLIDE CASE LOHR



BT4990 STAB WEAR PAD LOHR



BT5223 STAB WEAR PAD LOHR



BT4981 WEAR PAD LOHR (150MM DIA)



WEAR PAD LOHR (130MM DIA)



BT0428 WEAR PAD LOHR




2 PIECE LIFT NUT (CASTLE) LOHR



BT5264

DECK 18 ROLLER
LOHR







STANDARD PARTS






07

STANDARD PARTS









ANTI SLIP TAPE

BT0032 - 1" ANTI SLIP TAPE BT0034 - 2" ANTISLIP TAPE BT0036 - 4" ANTISLIP TAPE

BT1897/1
ANTI SLIP PAINT

4 LITRE



BT4678

APPLICATION ROLLER



EDGE SEALER

BT0037 (70ML)

BT2810 (140ML)



BT1258

SQUARE
SHOOTBOLT



BT2484 SHOOTBOLT



BT1625 BOX SHOOTBOLT



SPRING LOADED SHOOTBOLT

BT2425 - SPRING LOADED SHOOTBOLT (65MM) BT2749 - SPRING LOADED SHOOTBOLT (88MM)

BT3680 - SPRING LOADED SHOOTBOLT (124MM)
BT0749 - SPRING LOADED SHOOTBOLT (133MM)



BT5436 MONKEY TAIL SHOOT BOLT



VAN CARRIER SHOOT BOLT

7.0



RETAINER CATCH ENCLOSED VEHICLES

BT5479



BT5480

RETAINER PLATE
ENCLOSED VEHICLES



BT5481 RUBBER BUMP STOPS



STANDARD PARTS



BT5481/1
RUBBER BUMP
STOP



BT5481/3
RUBBER BUMP
STOP



BT0744 - 8MM COTTER PIN & CHAIN **BT0745** - 11MM COTTER PIN & CHAIN



BT4431 DOG CLIP



BT1101

DOG CLIP & CHAIN



8MM COTTER PIN



BT0746
FLAT COTTER PIN



BT0748 SWORD PIN



BT3386 CHAIN TAB



BT0339 FLAT PIN LUG



BT2750 - 3/4" SADDLE **BT0345** - 1" SADDLE



BT1177
COTTER & SNAP RING



BT0752 TOW BALL



BT0397 - 3/4" TAB **BT0346** - 1" TAB



BT3846

MOT & LICENCE
PLATE HOLDER



07

STANDARD PARTS



BALATA BELTING

BT2712/3 - 10 METRE ROLL BT2712/4 - 30 METRE ROLL



BT2712/2

BALATA PACKING WASHER (50MM X 50MM X 3PLY)



BT2712

BALATA PACKING WASHER (Ø50MM x 5PLY)



BT2712/1

BALATA PACKING WASHER (Ø68MM X 3PLY)



BT2749/1

SPRING LOADED
SHOOTBOLT—ZINC PLATED



BT3680

SPRING LOADED
SHOOTBOLT—ZINC PLATED



BT2749

SPRING LOADED BOLT (SHORT BRACKET) ZINC

7.2



BT2749/2

SPRING LOADED SHOOTBOLT (WELD ON) ZINC PLATED



SPRING LOADED SHOOTBOLT (PIN TYPE)

BT2425 - ZINC
BT2425/1- SELF COLOUR



TWIST BOLT—ZINC PLATED/WELD ON

BT0225/25 - Ø 25 BT0255/19 - Ø 19 BT0255/12 - Ø 12.5



BT0228/19

LOCK BOLT
ZINC PLATED/WELD ON



BT0748

SPRING LOADED SWORD PIN - ZINC PLATED



T: 01371 876111 / E: Sales@belletrailers.co.uk

STANDARD PARTS



BUFFER-HEAVY DUTY

BT5481/4 - L346 x W100 X D103MM BT5481/5 - L242 x W80 x D90MM BT5481/6 - L195 x W80 x D80



BUFFER-SOLID

BT5481/7 - L406 x W50 X D50MM BT5481/8 - L295 x W50 x D50MM BT5481/9 - L251 x W50 x D50



BUFFER-SOLID

BT5481/10 - L200 x W50 X D50MM BT5481/3 - L150 x W50 x D50MM



BT5481/11

BUFFER-SOLID TYPE L125 x W44 x D48MM



BT5481/12

BUFFER HEAVY DUTY L120 x W75 x D84MM



BT5481/13

D BUFFER MEDIUM 'D' L200 x W80 x D82MM



BT5481/14

BUFFER—HEAVY DUTY L150 x W100 x D94MM



BT5481

BUFFER—DOMED L127 x W75 x D44MM



BT5481/15

TOP HAT BUFFER SOLID TYPE L110 x W25 x D40MM



CHURCHDOOR

BT5481/16 - BUFFER BT5481/17 - BRACKET



OVAL BUFFER

BT5481/18 - SOLID BT5481/19 - HOLLOW



BT5481/20

REFRIDGERATION DOOR BUFFER



BT5481/21

CONICAL BUFFER BØ30mm, TØ20mm, H40mm



T: 01371 876111 / E: Sales@belletrailers.co.uk

07

STANDARD PARTS



BT5481/22 ROUND BUFFER D22mm, H8mm



BT5481/23 CONICAL BUFFER BØ87mm, TØ50mmm, H50mm



BT5481/24

BUFFER
Ø36mm H27mm



BT5481/25 BUFFER Ø28mm H25mm



COMMERCIAL RUBBER

AVAILABLE IN VARIOUS

LENGTHS AND THICKNESSES



BT0746/1

FLAT COTTER & CHAIN

ZINC PLATED



'D' SHAPED COTTER & SNAP RING - GOLD PASS

BT4496



BT0746

COTTER CHAIN &

SNAP RING—ZINC



BT0744

D SHAPED COTTER, CHAIN & SNAP RING—GOLD PASS



ROUND COTER & CHAIN
ZINC PLATED



BT0748/3

ROUND COTTER & WIRE
ZINC PLATED



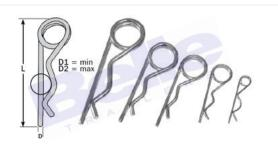
BT1177
COTTER & SNAP RING





ROUND SPRING COTTER - ZINC PLATED

	L	D	D1	D2	Wgt.
Part No.	(mm)	(mm)	(mm)	(mm)	(kg)
BT1181	43	2.00	2	14	0.002
BT1180	67	3.50	11	18	0.010
BT1179	74	4.00	12	20	0.016
BT1178	105	5.00	20	30	0.034



ROUND SPRING COTTER

Part No.	L (mm)	D (mm)	D1 (mm)	D2 (mm)	Wgt. (kg)
BT1181/1	61	2.00	8	14	0.003
BT1180/1	74	3.00	14	19	0.012
BT1179/1	95	4.00	16	24	0.026
BT1178/1	107	5.00	19	30	0.046
BT1178/2	140	6.00	23	35	0.092



BT0743

DROPLOCK FASTNER BOLT ON / ZINC PLATED



BT0743/1

'MINI' DROPLOCK FASTNER BOLT ON / ZINC PLATED



BT0743/2

'MINI' DROPLOCK FASTNER BOLT ON / ZINC PLATED



BT0743/3

'MINI' DROPLOCK FASTNER BOLT ON / 304 GRADE STAINLESS STEEL



'MINI' DROPLOCK FASTNER BOLT ON / ZINC PLATED









(WELD ON)





BT3601 - BELLE TOOLBOX

WE HAVE A WIDE RANGE OF TOOL BOXES AVAILABLE, PLEASE CALL US FOR MORE DETAILS





TOP LOADING FIRE BOXES

- STRONG, DURABLE DESIGN
- LIGHTWEIGHT
- COMPLETE WITH TRUCK & TRAILER MOUNTING
- INTERNAL TENSION STRAP HELPS PREVENT MOVEMENT BY THE CYLINDER
- PLASTIC TOGGLE, LYNCH PIN AND HINGE PINS AS STANDARD
- FLAT BACK FOR EASE OF MOUNTING



BT4676

ММ	MM	ММ	1	Ø MAX MM
640	250	250	560 MAX	170

BT4677

MM	MM	ММ	1	Ø MAX MM
650	260	275	600 MAX	180

BT3644

↑ MM	MM	мм	1	Ø MAX MM
750	300	300	600+	230





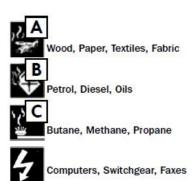
POWDER EXTINGUISHERS

PART NUMBER	CAPACITY (kg)
BT2946	9KG POWDER



Pressure Gauge

- POLYESTER EXTERNAL COATING ADDS EXTRA PROTECTION UV DEGRADATION
- PRESSURE GAUGE PROVIDES INSTANT CHECK EUROPEAN STANDARD
- HIGH GRADE BRASS HEAD ASSEMBLY HIGH QUALITY
- APPLICATION HOSE AND NOZZLE STORES PRESSURE, NITROGEN AS PROPELLANT
- GAS WORKING PRESSURE (20°C): 14 bar TEST PRESSURE: 27 bar
- EXTINGUISHING AGENT: ABC DRY CHEMICAL POWDER 70%
- SCHRADER VALVES FITTED TO SPEED UP RECHARGING





^{*}Other sizes available on request, including foam extinguishers

485

STANDARD PARTS



TEALwash

TEALwash is designed for use on many types of commercial vehicles including waste lorries, catering vans, emergency response vehicles, service vans and any other vehicle which requires hand hygiene on the move. Can be mounted either inside or outside the vehicle.

BT3644/2

12 volt

220 watt / 20 amp max.

wgt. 4.70kg empty / 9.70kg full

Size: H485 x W300 x D355mm

(180mm clearance required above for lid operation)

5 litre capacity / 20 hand washes

Installation

Connect 2 x 4mm wires directly to the battery using the fuse holder supplied

- Bowl, tank & lid are double skinned in high impact resistant polyethylene
- Fully automatic operation no separate switch needed
- Heater only operates when engine is running and battery fully charged no drain on power
- Fast heating, 2-3 hot washes in 10 minutes
- 43/46°C ideal water temperature
- Fully opening lid for fast filling complete with 1 metre x 25mm flexible waste tube
- 'E' marked in compliance with the European EMC Automotive Directive 95/54/EC
- O Soap & towel dispensers available see page 109

Teal

HANDEMAN

HANDEMAN is designed for use on many types of commercial vehicles when fitting space is limited. Suitable for waste lorries, catering vans, emergency response vehicles, service vans and any other vehicle which requires hand hygiene on the move.

BT3644/3

12 volt

180 watt / 15 amp max.

wgt. 3.30kg empty / 5.50kg full

Size: H325 x W300 x D175mm 2.5 litre capacity / 10 hand washes

- Fully automatic
- 43°C ideal water temperature
- Unique waste water retaining bowl built to comply with Health & Safety Legislation for disposal of waste water
- Water level indicator
- Soap & towel dispensers available see page 109

Also available:

HANDEMAN Low Power version HMP12 uses lighter socket.

Fitted with a 1.8 metre lead and DIN plug. It also has a handle for complete portability. Ideal for in-cab use.

HANDEMAN Portable Unit with excellent insulation properties of the HANDEMAN. The water will stay hot for up to 5 hours depending on the temperature of the pre-heated water used.

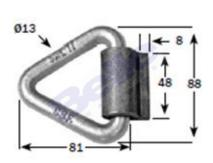
Supplied with mounting bracket and carrying handle. Ideal for many field and portable applications.



T: 01371 876111 / E: Sales@belletrailers.co.uk

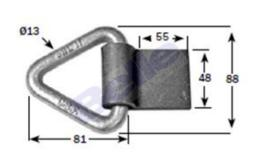


140



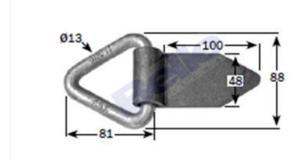
BT0751/2

LASHING RING - NO PLATE / WELD ON



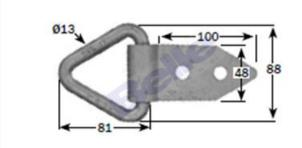
BT0751/3

LASHING RING - SHORT PLATE / WELD ON



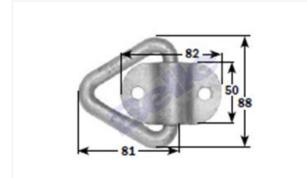
BT0751

LASHING RING - LONG PLATE / WELD ON



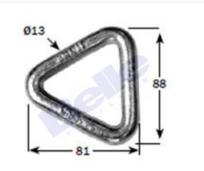
BT0751/1

LASHING RING - LONG PLATE / BOLT ON (GALVANISED)



BT0751/4

LASHING RING & CLEAT - BOLT ON, GALVANISED



BT0751/5

LASHING RING

7.10



T: 01371 876111 / E: Sales@belletrailers.co.uk

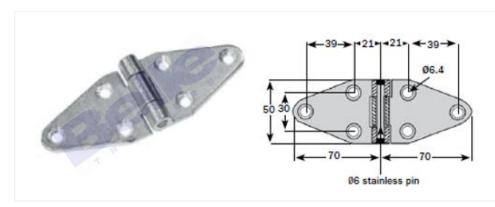
MAINTENANCE—FREE HINGES

Made from steel section, pre-assembled with stainless steel hinge pin and bronzing bush

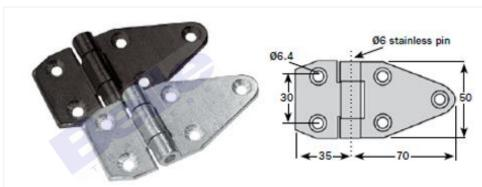
- 3.6mm Cast Steel
- Smooth operation
- 260° Opening
- No lubrication required
- Robust & durable design
- Stainless steel pin

Typical applications:

- Side lockers
- Toolboxes
- Acoustic enclosures
- Shelving units
- Cabinets
- Small doors



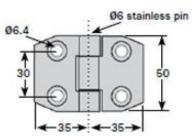
BT0346/5 - ZINC PLATED



BT0346/5/Z - ZINC PLATED

BT0346/5/B - BLACK PLATED





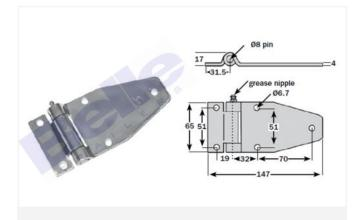
BT0346/6 - ZINC PLATED

Belle

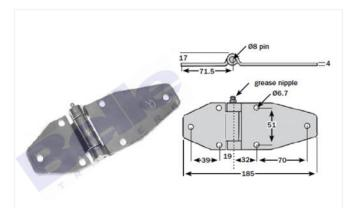
T: 01371 876111 / E: Sales@belletrailers.co.uk

7.11

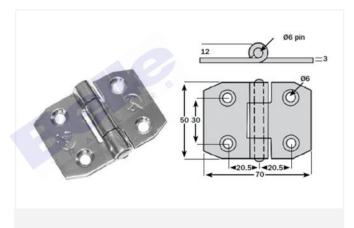
LOCKER HINGES



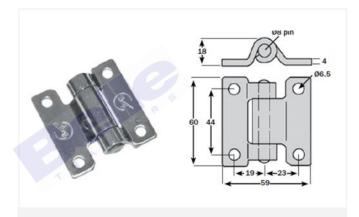
BT0346/1/Z - ZINC BT0346/1/S - STAINLESS STEEL



BT0346/2/Z- ZINC **BT0346/2/S** - STAINLESS STEEL




BT0346/3/Z - ZINC BT0346/3/S - STAINLESS STEEL



BT0346/4/S - STAINLESS STEEL



EYEBOLT FORGED STEEL/SELF COLOUR



GASKET SET

1mm NATURAL RUBBER

BT0346/7 - L70 x W70mm **BT0346/8** - L70 x W35mm **BT0346/9** - L35 x W35mm



T: 01371 876111 / E: Sales@belletrailers.co.uk

STEPS



BT5481/2/1 FOLDING ACCESS STEP


HEAVY DUTY



BT5481/2/2 FOLDING ACCESS STEP MEDIUM DUTY



FOLDING ACCESS STEP **HEAVY DUTY**



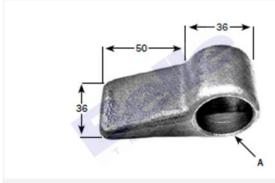


Belle

T: 01371 876111 / E: Sales@belletrailers.co.uk


07

STANDARD PARTS



LOCKING BAR TAB

BT0346 - HOLE DRILLED FOR - 1" BT0397 - HOLE DRILLED FOR - 3/4"

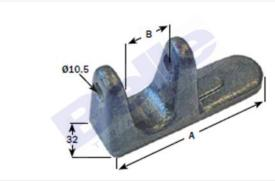


LUG - WELD

ON/SELF

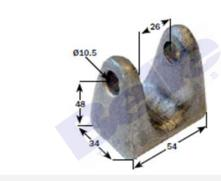
COLOUR

BT0308/25 - 1" - (A-45mm, B-25mm, C—90mm, D—38mm)



TAILBOARD FORKET - WELD ON (SELF COLOUR)

BT0309/25 - 1" - (A-110mm, B-33mm) BT0309/20 - 3/4" - (A-90mm, B-27mm)




TAILBOARD FORKET - WELD ON (SELF COLOUR)

BT0331/20 - 3/4" TO SUIT 20mm BAR



LUG - WELD ON / SELF COLOUR

BT0339 SLOT: 18 X 5mm



LUG - BOLT ON / ZINC PLATED

BT0339/1 SLOT: 18 X 5mm



Fastcure 2000 Commercial Vehicle Adhesive Sealant



High-quality multi-purpose non-sag one-component polyurethane sealant that cures on exposure to atmospheric moisture to form a durable elastomer. Tried and tested in service for many years.

BT0821/1 — White 300ml cartridge

BT0821 - Black 300ml cartridge

BT0821/2 — Grey 300ml cartridg

- 12 cartridges per box
- One component formulation
- Elastic and non-corrosive
- Low odour
- Resistant to ageing and weathering
- Can be sanded and overpainted, 45-55mins. approx. tack free time 50% relative humidity
- Must be stored between 10°C and 25°C in dry conditions
- Product data sheet available upon request

300ml cartridge

300ml cartridge

Uses

Bonds to a wide range of substrates and is suitable for making permanent elastic seals of high adhesive strength

Suitable substrate materials include timber, metals, metal primers and paint coatings (two component systems),

Complete with nozzle

! Advice should be sought before using on transparent and pigmented materials that are prone to stress and cracking.

ceramic materials and plastic



BT0821/3

SEALANT APPLICATOR
EASI-FLOW HD—400ML



BT4905/1
WHITE REFLEX TAPE 50M



YELLOW REFLEX TAPE **BT4905/2** - 50M **BT4905/4** - 12.5M



RED REFLEX TAPE **BT4905/3** – 50M **BT4905/5** - 12.5M






PUNCHED DECKING

BT5229 - HIGH YIELD STEEL PUNCHED DECKING
(2500MM X 610MM X 2.5MM THICK)

BT5229/G - HIGH YIELD STEEL PUNCHED DECKING GALVANISED (2500MM X 610MM X 2.5MM THICK-PRE GALVANISING)

BT0012 - ALUMINIUM PUNCHED DECKING (2500MM X 610MM X 3MM THICK)

OTHER SIZES AVAILABLE UPON REQUEST



CHEQUER PLATE FLOORING

AVAILABLE UPON REQUEST



BT0119

MUDFLAPS - 610MM DROP X 700MM WIDTH

OTHER SIZES AVAILABLE UPON REQUEST



BT4712 - 32MM WHEELNUT INDICATORS

BT4713 - 33M WHEELNUT INDICATORS



ROLL PIN

BT4196 - 4MM X 26MM
BT1857 - 5MM X 12MM
BT4201 - 5MM X 40MM
BT4212 - 6MM X 35MM
BT4210 - 6MM X 45MM
BT4210 - 6MM X 60MM
BT2710 - 6MM X 60MM
BT4231 - 8MM X 50MM
BT4231 - 8MM X 50MM
BT4240 - 10MM X 50MM



HOSE CLIPS

 BT0950 - (OOO) 3/8" - 1/2"
 BT0951 - (MOO) 1/2" - 5/8"

 BT0952 - (OO) 1/2" - 3/4"
 BT0953 - (O) 5/8" - 7/8"

 BT0954 - (OX) 3/4" - 1"
 BT0955 - (1A) 7/8" - 1 1/8"

 BT0956 - (1) 1 1/8" - 1 3/8"
 BT0957 - (1X) 1 1/8" - 1 5/8"


 BT0958 - (2A) 1 1/2" - 2"
 BT0959 - (2) 1 3/4" - 2 1/8"

 BT0960 - (2X) 1 1/8" - 2 1/4"
 BT0961 - (3) 2 1/8" - 2 3/4"



SUPER CLAMPS

BT2763 - 31MM/34MM BT2765 - 37MM/40MM BT2767 - 43MM/47MM BT2767 - 43MM/47MM BT2768 - 47MM/51MM



BT1272 - BELLE HEIGHT POLE

Introducing the outstanding Belle Trailers Height Pole, extremely popular in the car transport industry and now increasingly being used in road haulage too.

This is an aid for your drivers to measure the height of their vehicle or an obstruction to ensure your vehicles arrive on time and in one piece to their destination.

- ** Highly visible protective sleeve to ensure no damage to your load while measuring. **
- Built to be robust and durable.



WARNING!

BE AWARE OF OVERHEAD OBJECTS AND CABLES BEFORE EXTENDING HEIGHT GAUGE. **DO NOT** USE HEIGHT POLE NEAR OVERHEAD CABLES.



BT5443

CIRCLIP 55MM

7.18



BT5444

CIRCLIP 70MM



BT5445

RETAINING WASHER (77OD / 56ID)



BT5446

RETAINING WASHER



T: 01371 876111 / E: Sales@belletrailers.co.uk









HANDRAILS







08 HANDRAILS



BT0766/2
HANDRAIL CABLE
100 METRE



BT0769 THIMBLE



BT0768

D SHACKLE



BT4431 DOG CLIP



BT0770

CABLE GRIPS



BT2754

CABLE GRIPS



BT1558 FERRULE



BT1101

DOG CLIP & CHAIN



POST BUNG BT2179 (TE) BT5227 (BELLE)



BT5425

CENTRE POST
HANDRAIL CLIP



BT2949

CABLE ENDS



BT3546

PROTECTIVE
YELLOW CAP



BT2897

HANDRAIL POST INSERT



BT2938 BASE R CLIP




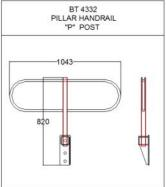
BT4622 EYE BOLT

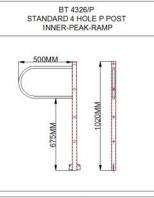


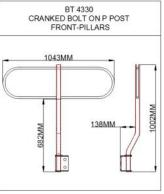
BT4577QUICK LINK

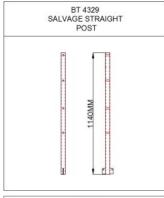
HANDRAILS ...







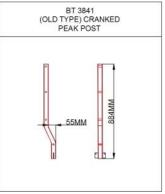


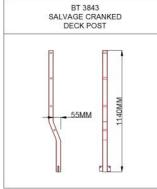


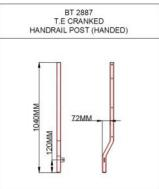


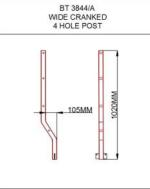


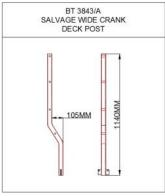


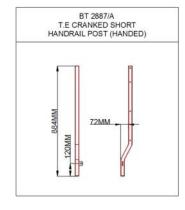


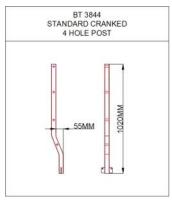


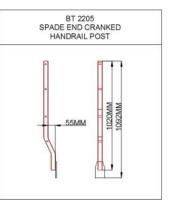















CUSTOM LENGTH HANDRAIL CABLES

IF YOU REQUIRE REPLACEMENT CABLES FOR A TRANSPORTER BUILT BY US, OR JUST REQUIRE CABLES FOR A PROJECT THAT YOU ARE DOING, THEN ALL WE REQUIRE FROM YOURSELVES IS THE MEASUREMENTS (DIMENSION A) BETWEEN THE CENTRES OF THE POSTS.

















BT5318/10 WINCH VALVE HYDRAULIC 24V



BT2929

RECEIVER/TRANSMITTER
KIT



BT4580 TRANSMITTER (4 BUTTON)



BT5318/11 HIRSCHMANN PLUG



BT3750/4
2 WAY ALLOY BODY
1/2 BSP



BT0653/1 HANDLE



BT3732 PIVOT BOX



BT3740
ELECTRIC COIL



BT2853

MANUAL OVERIDE

STEM



BT2924
CLUTCH HANDLE



BT3737/2
DIRECTIONAL AIR
VALVE



BT3750 EMERGENCY STOP



BT2854

BLUE CAP FOR

DUMP VALVE



BT3947
PNEUMATIC
BLOCK



BT3510
WINCH FITTING





BT3751 SOCKET



BT2851 PLUG



BT3734

AIR / ELEC

SOLENOID



BT3734/1
PRESSURE SWITCH



BT3735
HIRSCHMANN
CONNECTOR



BT2928

LODAR LOCATION
C/ MICROSWITCH



BT5318/15

MAIN CONTROL COIL



BT3750/5 24V DC 19W COIL



SWIVEL HOOK (HEAVY DUTY)



BT2977

D LINK

CONNECTOR



BT2974 SWIVEL WINCH HOOK



BT2970 - 10MM Winch cable 30MTR for use on hydraulic winch only.

WE CAN SUPPLY A RANGE OF WINCH CABLES FOR BOTH ELECTRIC AND HYDRAULIC WINCHES RANGING FROM 15MTR THROUGH TO 30MTR



BT0340/WR - LONG WINCH ROLLER



BT4270 - SHORT WINCH ROLLER



BT4265 - LARGE WINCH ROLLER



WINCH CAPSTAN



WINCH R ROLLER PROFILE



9.2

T: 01371 876111 / E: Sales@belletrailers.co.uk





BT5183

HYDRAULIC WINCH **EPH FN PLANETARY WINCHES**



BT5317

WINCH ROLLER **FAIRLEAD**



Properties | Planetary Winches |



Model EPH FN are hydraulic planetary winches. Designed for extend life and give best safe duty.

These winches are built according with higher safety standards in compliance with Directive Machinery 2006/24/CE Harmonized EN 14492-1. The high efficiency planetary gear train assure fast payout and rewind winching operational and the innovative brake system, make these winches reliable and great for industrial applications.



FEATURES (



□ COMPACT

Hardened steel single stage planetary gear train

☐ FAST WINCHING SPEED

Fast payout and rewind

□ VERSATILE MOUNTING

Designed for either foot or side mounting

□ LIGHT AND STRONG

Body manufactured from hardened, special aluminium castings reduced weight and increased strength Powder coat finished

■ MULTI-DISC PRESSURE RELEASED BRAKE

Gives a reliable and effective full brake capacity



WINCHES RANGE



MODEL	PULLING CAPACITY
EPH 3600 FN	3.600 Kgs. (8.000 Lbs.)
EPH/L 3600 FN	3.600 Kgs. (8.000 Lbs.)
EPH 4500 FN	4.500 Kgs. (10.000 Lbs.)
EPH 5200 FN	5.200 Kgs. (11.460 Lbs.)
EPH 6200 FN	6.200 Kgs. (13.650 Lbs.)
EPH 6700 FN	6.700 Kgs. (14.770 Lbs.)

□ DRUM SIZE AVAILABLE

Standard: 200 mm (7.87 inch) for EPH 3600FN Long: 252 mm (9.92 inch) for EPH/L 3600 FN EPH 4500FN - EPH 5200FN - EPH 6200FN - EPH 6700FN

☐ TOTALLY OIL COOLED

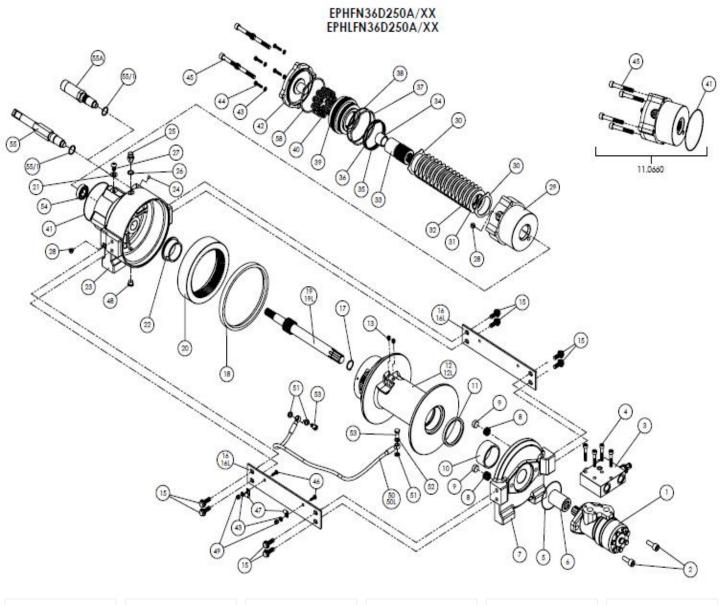
Gears and brake in oil bath for best performance, quiet operation and extended component life

ACCESSORIES:

- Zinc plated heavy-duty roiller fairlead
- Zinc plated Cable tensioner
- ☐ Air clutch shifter drum free spooling



EPH 3600 FN EPH/L 3600 FN WINCH SPARE PARTS





9.4







BT5183/5 BRAKE CAP SCREW



BT5183/9 SPRING



BT5183/12OIL SEAL



BT5183/2
TUBE BRAKE

Belle

REF		QTY
1/D	HYDR. MOTOR SAUER-DANFOSS OMP 250	1
1/E	HYDR. MOTOR M+S MP 250 SHDP	1
2	CAPSCREW UNI 5931 M12x30	2
3	OVER-CENTRE VALVE	1
4	CAPSCREW UNI 5931 M8x45	4
5	O-RING MOTOR 82,28x1,78	1
6	MOTOR COUPLING 1	1
7	SUPPORT	1
8	SPRING	2
9	TEFLON DISC	2
10	END MOTOR BUSHING	1
11	OIL SEAL 70x85x8	1
12	DRUM WITH GEAR SETS	1
12L	LONG DRUM WITH GEAR SETS	1
13	CAPSCREW UNI 5927 M10x12	2
15	CAPSCREW HEAD FLANGE DIN6921 M12x25	8
16	TIE PLATE	2
16L	LONG TIE PLATE	2
17	SNAP RING 25	1
18	OIL SEAL 180x200x15	1
19	SHAFT	1
19L	LONG SHAFT	1
20	GEAR-RING Z=73	1
21	WASHER UNI 6292 10x18x2	1
22	BUSHING	1
23	GEAR HOUSING	1
24	CAPSCREW UNI 5927 M6x10	1
25	FILL/BREATHER PLUG 1/4" G	1
26	FILL/BREATHER WASHER	1
27	CAPSCREW UNI-ISO 7380 M10x16	1
28	PLUG 1/8" G	2
29	BRAKE HOUSING	1
30	STEEL DISC TH=2	2
31	BRONZE DISC	16
32	STEEL DISC TH=1	15
33	BRAKE COUPLING	1
34	BUSHING	1
35	RING-BACKUP PISTON 82,14x3,53	1
36	O-RING 82,14x3,53	1
37	O-RING 98,02x3,53	1

38	REF		QTY
A0	38	RING-BACKUP PISTON 98,02x3,53	
41 O-RING 114x1,78 1 42 COVER-BRAKE HOUSING 1 43 WASHER UNI 6592 D6 4 44 CAPSCREW UNI 5739 M6x25 4 45 CAPSCREW UNI 5931 M10x70 4 46 CAPSCREW UNI 5739 M6x20 2 47 PIPE CLAMP 2 48 DRAIN PLUG 1/4" G 1 49 LOCK NUT UNI 7473 M6 2 50 TUBE-BRAKE 1 50 LONG TUBE-BRAKE 1 51 BOUNDED WASHER 3 52 COPPER WASHER 1 53 TUBE-BRAKE CAPSCREW 1/8" G 2 54 BEARING 6004 1 55 MANUAL CLUTCH 1 55/1 O-RING 20,64x2,62 1 58 O-RING 3,53x101,20 1 55A PNEUMATIC CLUTCH 1 56 O-RING 20,64x2,62 1 BRAKE ASSY 1 ROLLER FAIRLEAD LABEL 1 A ROTATION LABEL<	39	BRAKE RELEASE PISTON	1
42 COVER-BRAKE HOUSING 1 43 WASHER UNI 6592 D6 4 44 CAPSCREW UNI 5739 M6x25 4 45 CAPSCREW UNI 5931 M10x70 4 46 CAPSCREW UNI 5739 M6x20 2 47 PIPE CLAMP 2 48 DRAIN PLUG 1/4" G 1 49 LOCK NUT UNI 7473 M6 2 50 TUBE-BRAKE 1 50 LONG TUBE-BRAKE 1 51 BOUNDED WASHER 3 52 COPPER WASHER 1 53 TUBE-BRAKE CAPSCREW 1/8" G 2 54 BEARING 6004 1 55 MANUAL CLUTCH 1 55/1 O-RING 20,64x2,62 1 58 O-RING 3,53x101,20 1 55A PNEUMATIC CLUTCH 1 56 O-RING 20,64x2,62 1 BRAKE ASSY 1 ROLLER FAIRLEAD LABEL 1 A ROTATION LABEL 1 B ROTATION LABEL 1<	40	BRAKE SPRING	10
43 WASHER UNI 6592 D6 4 44 CAPSCREW UNI 5739 M6x25 4 45 CAPSCREW UNI 5931 M10x70 4 46 CAPSCREW UNI 5739 M6x20 2 47 PIPE CLAMP 2 48 DRAIN PLUG 1/4" G 1 49 LOCK NUT UNI 7473 M6 2 50 TUBE-BRAKE 1 50L LONG TUBE-BRAKE 1 51 BOUNDED WASHER 3 52 COPPER WASHER 1 53 TUBE-BRAKE CAPSCREW 1/8" G 2 54 BEARING 6004 1 55 MANUAL CLUTCH 1 55/1 O-RING 20,64x2,62 1 55A PNEUMATIC CLUTCH 1 56 O-RING 20,64x2,62 1 SEAL KIT 1 55/1 O-RING 20,64x2,62 1 BRAKE ASSY 1 ROLLER FAIRLEAD LABEL 1 A ROTATION LABEL 1 B ROTATION LABEL 1	41	O-RING 114x1,78	1
44 CAPSCREW UNI 5739 M6x25 4 45 CAPSCREW UNI 5931 M10x70 4 46 CAPSCREW UNI 5739 M6x20 2 47 PIPE CLAMP 2 48 DRAIN PLUG 1/4" G 1 49 LOCK NUT UNI 7473 M6 2 50 TUBE-BRAKE 1 51 BOUNDED WASHER 3 52 COPPER WASHER 1 53 TUBE-BRAKE CAPSCREW 1/8" G 2 54 BEARING 6004 1 55 MANUAL CLUTCH 1 55/1 O-RING 20,64x2,62 1 58 O-RING 3,53x101,20 1 55A PNEUMATIC CLUTCH 1 56 O-RING 20,64x2,62 1 BRAKE ASSY 1 ROLLER FAIRLEAD LABEL 1 A ROTATION LABEL 1 B ROTATION LABEL 1 TUBE-BRAKE ASSY ("A" ROT.) 1 TUBE-BRAKE ASSY ("A" ROT.) 1 TUBE-BRAKE ASSY ("B" ROT.) 1 FLATE 1 WARNINGS LABEL 1 GEAR AND BRAKE OIL EPH/L	42	COVER-BRAKE HOUSING	1
45 CAPSCREW UNI 5931 M10x70 4 46 CAPSCREW UNI 5739 M6x20 2 47 PIPE CLAMP 2 48 DRAIN PLUG 1/4" G 1 49 LOCK NUT UNI 7473 M6 2 50 TUBE-BRAKE 1 51 BOUNDED WASHER 3 52 COPPER WASHER 1 53 TUBE-BRAKE CAPSCREW 1/8" G 2 54 BEARING 6004 1 55 MANUAL CLUTCH 1 55/1 O-RING 20,64x2,62 1 58 O-RING 3,53x101,20 1 55A PNEUMATIC CLUTCH 1 56 O-RING 20,64x2,62 1 SEAL KIT 57 O-RING 20,64x2,62 1 BRAKE ASSY 1 ROLLER FAIRLEAD LABEL 1 A ROTATION LABEL 1 TUBE-BRAKE ASSY ("A" ROT.) 1 TUBE-BRAKE ASSY ("A" ROT.) 1 TUBE-BRAKE ASSY ("B" ROT.) 1 TUBE-BRAKE ASSY ("B" ROT.) 1 WARNINGS LABEL 1 WARNINGS LABEL 1 GEAR AND BRAKE OIL EPH/L	43	WASHER UNI 6592 D6	4
46 CAPSCREW UNI 5739 M6x20 2 47 PIPE CLAMP 2 48 DRAIN PLUG 1/4" G 1 49 LOCK NUT UNI 7473 M6 2 50 TUBE-BRAKE 1 50L LONG TUBE-BRAKE 1 51 BOUNDED WASHER 3 52 COPPER WASHER 1 53 TUBE-BRAKE CAPSCREW 1/8" G 2 54 BEARING 6004 1 55 MANUAL CLUTCH 1 55/1 O-RING 20,64x2,62 1 58 O-RING 3,53x101,20 1 56 O-RING 20,64x2,62 1 56 O-RING 20,64x2,62 1 55/1 O-RING 20,64x2,62 1 BRAKE ASSY 1 ROLLER FAIRLEAD LABEL 1 A ROTATION LABEL 1 B ROTATION LABEL 1 TUBE-BRAKE ASSY ("A" ROT.) 1 LONG TUBE-BRAKE ASSY ("B" ROT.) 1 TUBE-BRAKE ASSY ("B" ROT.) 1 TUBE-	44	CAPSCREW UNI 5739 M6x25	4
47 PIPE CLAMP 2 48 DRAIN PLUG 1/4" G 1 49 LOCK NUT UNI 7473 M6 2 50 TUBE-BRAKE 1 50L LONG TUBE-BRAKE 1 51 BOUNDED WASHER 3 52 COPPER WASHER 1 53 TUBE-BRAKE CAPSCREW 1/8" G 2 54 BEARING 6004 1 55 MANUAL CLUTCH 1 55/1 O-RING 20,64x2,62 1 58 O-RING 3,53x101,20 1 55A PNEUMATIC CLUTCH 1 56 O-RING 20,64x2,62 1 56 O-RING 20,64x2,62 1 BRAKE ASSY 1 ROLLER FAIRLEAD LABEL 1 A ROTATION LABEL 1 B ROTATION LABEL 1 TUBE-BRAKE ASSY ("A" ROT.) 1 LONG TUBE-BRAKE ASSY ("A" ROT.) 1 TUBE-BRAKE ASSY ("B" ROT.) 1 TUBE-BRAKE ASSY ("B" ROT.) 1 WARNINGS LABEL	45	CAPSCREW UNI 5931 M10x70	4
48 DRAIN PLUG 1/4" G 1 49 LOCK NUT UNI 7473 M6 2 50 TUBE-BRAKE 1 50L LONG TUBE-BRAKE 1 51 BOUNDED WASHER 3 52 COPPER WASHER 1 53 TUBE-BRAKE CAPSCREW 1/8" G 2 54 BEARING 6004 1 55 MANUAL CLUTCH 1 55/1 O-RING 20,64x2,62 1 58 O-RING 3,53x101,20 1 55A PNEUMATIC CLUTCH 1 56 O-RING 20,64x2,62 1 SEAL KIT 55/1 O-RING 20,64x2,62 1 BRAKE ASSY 1 ROLLER FAIRLEAD LABEL 1 A ROTATION LABEL 1 1 B ROTATION LABEL 1 1 TUBE-BRAKE ASSY ("A" ROT.) 1 1 LONG TUBE-BRAKE ASSY ("B" ROT.) 1 1 TUBE-BRAKE ASSY ("B" ROT.) 1 1 WARNINGS LABEL	46	CAPSCREW UNI 5739 M6x20	2
49 LOCK NUT UNI 7473 M6 2 50 TUBE-BRAKE 1 50L LONG TUBE-BRAKE 1 51 BOUNDED WASHER 3 52 COPPER WASHER 1 53 TUBE-BRAKE CAPSCREW 1/8" G 2 54 BEARING 6004 1 55 MANUAL CLUTCH 1 55/1 O-RING 20,64x2,62 1 58 O-RING 3,53x101,20 1 55A PNEUMATIC CLUTCH 1 56 O-RING 20,64x2,62 1 SEAL KIT 55/1 O-RING 20,64x2,62 1 BRAKE ASSY 1 ROLLER FAIRLEAD LABEL 1 A ROTATION LABEL 1 B ROTATION LABEL 1 TUBE-BRAKE ASSY ("A" ROT.) 1 LONG TUBE-BRAKE ASSY ("B" ROT.) 1 TUBE-BRAKE ASSY ("B" ROT.) 1 WARNINGS LABEL 1 WARNINGS LABEL 1 GEAR AND BRAKE OIL EPH/L	47	PIPE CLAMP	2
50 TUBE-BRAKE 1 50L LONG TUBE-BRAKE 1 51 BOUNDED WASHER 3 52 COPPER WASHER 1 53 TUBE-BRAKE CAPSCREW 1/8" G 2 54 BEARING 6004 1 55 MANUAL CLUTCH 1 55/1 O-RING 20,64x2,62 1 58 O-RING 3,53x101,20 1 55A PNEUMATIC CLUTCH 1 56 O-RING 20,64x2,62 1 SEAL KIT 55/1 O-RING 20,64x2,62 1 BRAKE ASSY 1 ROLLER FAIRLEAD LABEL 1 A ROTATION LABEL 1 A ROTATION LABEL 1 TUBE-BRAKE ASSY ("A" ROT.) 1 TUBE-BRAKE ASSY ("B" ROT.) 1 TUBE-BRAKE ASSY ("B" ROT.) 1 WARNINGS LABEL 1 WARNINGS LABEL 1 WARNINGS LABEL 1 <	48	DRAIN PLUG 1/4" G	1
50L LONG TUBE-BRAKE 1 51 BOUNDED WASHER 3 52 COPPER WASHER 1 53 TUBE-BRAKE CAPSCREW 1/8" G 2 54 BEARING 6004 1 55 MANUAL CLUTCH 1 55/1 O-RING 20,64x2,62 1 58 O-RING 3,53x101,20 1 55A PNEUMATIC CLUTCH 1 56 O-RING 20,64x2,62 1 SEAL KIT SEA	49	LOCK NUT UNI 7473 M6	2
51 BOUNDED WASHER 3 52 COPPER WASHER 1 53 TUBE-BRAKE CAPSCREW 1/8" G 2 54 BEARING 6004 1 55 MANUAL CLUTCH 1 55/1 O-RING 20,64x2,62 1 58 O-RING 3,53x101,20 1 55A PNEUMATIC CLUTCH 1 56 O-RING 20,64x2,62 1 SEAL KIT 55/1 O-RING 20,64x2,62 1 ROLLER FAIRLEAD LABEL 1 A ROTATION LABEL 1 B ROTATION LABEL 1 TUBE-BRAKE ASSY ("A" ROT.) 1 LONG TUBE-BRAKE ASSY ("A" ROT.) 1 TUBE-BRAKE ASSY ("B" ROT.) 1 PLATE 1 WARNINGS LABEL 1 GEAR AND BRAKE OIL EPH 15/40 W MULTIGRADE (LT. 0,8) GEAR AND BRAKE OIL EPH/L 1	50	TUBE-BRAKE	1
52 COPPER WASHER 1 53 TUBE-BRAKE CAPSCREW 1/8" G 2 54 BEARING 6004 1 55 MANUAL CLUTCH 1 55/1 O-RING 20,64x2,62 1 58 O-RING 3,53x101,20 1 55A PNEUMATIC CLUTCH 1 56 O-RING 20,64x2,62 1 SEAL KIT 55/1 O-RING 20,64x2,62 1 BRAKE ASSY 1 ROLLER FAIRLEAD LABEL 1 A ROTATION LABEL 1 B ROTATION LABEL 1 TUBE-BRAKE ASSY ("A" ROT.) 1 LONG TUBE-BRAKE ASSY ("A" ROT.) 1 TUBE-BRAKE ASSY ("B" ROT.) 1 PLATE 1 WARNINGS LABEL 1 WARNINGS LABEL 1 GEAR AND BRAKE OIL EPH 15/40 W MULTIGRADE (LT. 0,8) GEAR AND BRAKE OIL EPH/L	50L	LONG TUBE-BRAKE	1
53 TUBE-BRAKE CAPSCREW 1/8" G 2 54 BEARING 6004 1 55 MANUAL CLUTCH 1 55/1 O-RING 20,64x2,62 1 58 O-RING 3,53x101,20 1 56 O-RING 20,64x2,62 1 SEAL KIT 55/1 O-RING 20,64x2,62 1 BRAKE ASSY 1 ROLLER FAIRLEAD LABEL 1 A ROTATION LABEL 1 B ROTATION LABEL 1 TUBE-BRAKE ASSY ("A" ROT.) 1 LONG TUBE-BRAKE ASSY ("A" ROT.) 1 TUBE-BRAKE ASSY ("B" ROT.) 1 PLATE 1 WARNINGS LABEL 1 GEAR AND BRAKE OIL EPH 15/40 W MULTIGRADE (LT. 0,8) GEAR AND BRAKE OIL EPH/L 1	51	BOUNDED WASHER	3
54 BEARING 6004 1 55 MANUAL CLUTCH 1 55/1 O-RING 20,64x2,62 1 58 O-RING 3,53x101,20 1 55A PNEUMATIC CLUTCH 1 56 O-RING 20,64x2,62 1 SEAL KIT 55/1 O-RING 20,64x2,62 1 BRAKE ASSY 1 ROLLER FAIRLEAD LABEL 1 A ROTATION LABEL 1 B ROTATION LABEL 1 TUBE-BRAKE ASSY ("A" ROT.) 1 LONG TUBE-BRAKE ASSY ("A" ROT.) 1 TUBE-BRAKE ASSY ("B" ROT.) 1 PLATE 1 WARNINGS LABEL 1 GEAR AND BRAKE OIL EPH 15/40 W MULTIGRADE (LT. 0,8) GEAR AND BRAKE OIL EPH/L 1	52	COPPER WASHER	1
55 MANUAL CLUTCH 1 55/1 O-RING 20,64x2,62 1 58 O-RING 3,53x101,20 1 55A PNEUMATIC CLUTCH 1 56 O-RING 20,64x2,62 1 SEAL KIT 55/1 O-RING 20,64x2,62 1 BRAKE ASSY 1 ROLLER FAIRLEAD LABEL 1 A ROTATION LABEL 1 B ROTATION LABEL 1 TUBE-BRAKE ASSY ("A" ROT.) 1 LONG TUBE-BRAKE ASSY ("B" ROT.) 1 TUBE-BRAKE ASSY ("B" ROT.) 1 PLATE 1 WARNINGS LABEL 1 GEAR AND BRAKE OIL EPH 15/40 W MULTIGRADE (LT. 0,8) GEAR AND BRAKE OIL EPH/L 1	53	TUBE-BRAKE CAPSCREW 1/8" G	2
55/1 O-RING 20,64x2,62 1 58 O-RING 3,53x101,20 1 55A PNEUMATIC CLUTCH 1 56 O-RING 20,64x2,62 1 SEAL KIT 55/1 O-RING 20,64x2,62 1 BRAKE ASSY 1 ROLLER FAIRLEAD LABEL 1 A ROTATION LABEL 1 B ROTATION LABEL 1 TUBE-BRAKE ASSY ("A" ROT.) 1 LONG TUBE-BRAKE ASSY ("B" ROT.) 1 TUBE-BRAKE ASSY ("B" ROT.) 1 PLATE 1 WARNINGS LABEL 1 GEAR AND BRAKE OIL EPH 15/40 W MULTIGRADE (LT. 0,8) GEAR AND BRAKE OIL EPH/L 1	54	BEARING 6004	1
58 O-RING 3,53x101,20 1 55A PNEUMATIC CLUTCH 1 56 O-RING 20,64x2,62 1 SEAL KIT 55/1 O-RING 20,64x2,62 1 BRAKE ASSY 1 ROLLER FAIRLEAD LABEL 1 A ROTATION LABEL 1 B ROTATION LABEL 1 TUBE-BRAKE ASSY ("A" ROT.) 1 LONG TUBE-BRAKE ASSY ("A" ROT.) 1 TUBE-BRAKE ASSY ("B" ROT.) 1 PLATE 1 WARNINGS LABEL 1 GEAR AND BRAKE OIL EPH 15/40 W MULTIGRADE (LT. 0,8) GEAR AND BRAKE OIL EPH/L 1	55	MANUAL CLUTCH	1
55A PNEUMATIC CLUTCH 1 56 O-RING 20,64x2,62 1 SEAL KIT 55/1 O-RING 20,64x2,62 1 BRAKE ASSY 1 ROLLER FAIRLEAD LABEL 1 A ROTATION LABEL 1 B ROTATION LABEL 1 TUBE-BRAKE ASSY ("A" ROT.) 1 LONG TUBE-BRAKE ASSY ("B" ROT.) 1 TUBE-BRAKE ASSY ("B" ROT.) 1 PLATE 1 WARNINGS LABEL 1 GEAR AND BRAKE OIL EPH 15/40 W MULTIGRADE (LT. 0,8) GEAR AND BRAKE OIL EPH/L 1	55/1	O-RING 20,64x2,62	1
SEAL KIT	58	O-RING 3,53x101,20	1
SEAL KIT	55A	PNEUMATIC CLUTCH	1
55/1 O-RING 20,64x2,62 1 BRAKE ASSY 1 ROLLER FAIRLEAD LABEL 1 A ROTATION LABEL 1 B ROTATION LABEL 1 TUBE-BRAKE ASSY ("A" ROT.) 1 LONG TUBE-BRAKE ASSY ("B" ROT.) 1 TUBE-BRAKE ASSY ("B" ROT.) 1 PLATE 1 WARNINGS LABEL 1 GEAR AND BRAKE OIL EPH 15/40 W MULTIGRADE (LT. 0,8) GEAR AND BRAKE OIL EPH/L 1	56	O-RING 20,64x2,62	1
55/1 O-RING 20,64x2,62 1 BRAKE ASSY 1 ROLLER FAIRLEAD LABEL 1 A ROTATION LABEL 1 B ROTATION LABEL 1 TUBE-BRAKE ASSY ("A" ROT.) 1 LONG TUBE-BRAKE ASSY ("B" ROT.) 1 TUBE-BRAKE ASSY ("B" ROT.) 1 PLATE 1 WARNINGS LABEL 1 GEAR AND BRAKE OIL EPH 15/40 W MULTIGRADE (LT. 0,8) GEAR AND BRAKE OIL EPH/L 1			
BRAKE ASSY 1 ROLLER FAIRLEAD LABEL 1 A ROTATION LABEL 1 B ROTATION LABEL 1 TUBE-BRAKE ASSY ("A" ROT.) 1 LONG TUBE-BRAKE ASSY ("B" ROT.) 1 TUBE-BRAKE ASSY ("B" ROT.) 1 WARNINGS LABEL 1 GEAR AND BRAKE OIL EPH 15/40 W MULTIGRADE (LT. 0,8) GEAR AND BRAKE OIL EPH/L		SEAL KIT	
ROLLER FAIRLEAD LABEL 1 A ROTATION LABEL 1 B ROTATION LABEL 1 TUBE-BRAKE ASSY ("A" ROT.) 1 LONG TUBE-BRAKE ASSY ("A" ROT.) 1 TUBE-BRAKE ASSY ("B" ROT.) 1 PLATE 1 WARNINGS LABEL 1 GEAR AND BRAKE OIL EPH 15/40 W MULTIGRADE (LT. 0,8) GEAR AND BRAKE OIL EPH/L	55/1	O-RING 20,64x2,62	1
A ROTATION LABEL 1 B ROTATION LABEL 1 TUBE-BRAKE ASSY ("A" ROT.) 1 LONG TUBE-BRAKE ASSY ("B" ROT.) 1 TUBE-BRAKE ASSY ("B" ROT.) 1 PLATE 1 WARNINGS LABEL 1 GEAR AND BRAKE OIL EPH 15/40 W MULTIGRADE (LT. 0,8) GEAR AND BRAKE OIL EPH/L		BRAKE ASSY	1
B ROTATION LABEL 1 TUBE-BRAKE ASSY ("A" ROT.) 1 LONG TUBE-BRAKE ASSY ("A" ROT.) 1 TUBE-BRAKE ASSY ("B" ROT.) 1 PLATE 1 WARNINGS LABEL 1 GEAR AND BRAKE OIL EPH 15/40 W MULTIGRADE (LT. 0,8) GEAR AND BRAKE OIL EPH/L		ROLLER FAIRLEAD LABEL	1
TUBE-BRAKE ASSY ("A" ROT.) LONG TUBE-BRAKE ASSY ("A" ROT.) TUBE-BRAKE ASSY ("B" ROT.) PLATE WARNINGS LABEL GEAR AND BRAKE OIL EPH 15/40 W MULTIGRADE (LT. 0,8) GEAR AND BRAKE OIL EPH/L		A ROTATION LABEL	1
LONG TUBE-BRAKE ASSY ("A" ROT.) 1 TUBE-BRAKE ASSY ("B" ROT.) 1 PLATE 1 WARNINGS LABEL 1 GEAR AND BRAKE OIL EPH 15/40 W MULTIGRADE (LT. 0,8) GEAR AND BRAKE OIL EPH/L		B ROTATION LABEL	1
TUBE-BRAKE ASSY ("B" ROT.) PLATE WARNINGS LABEL GEAR AND BRAKE OIL EPH 15/40 W MULTIGRADE (LT. 0,8) GEAR AND BRAKE OIL EPH/L		TUBE-BRAKE ASSY ("A" ROT.)	1
PLATE 1 WARNINGS LABEL 1 GEAR AND BRAKE OIL EPH 15/40 W MULTIGRADE (LT. 0,8) GEAR AND BRAKE OIL EPH/L		LONG TUBE-BRAKE ASSY ("A" ROT.)	1
WARNINGS LABEL 1 GEAR AND BRAKE OIL EPH 15/40 W MULTIGRADE (LT. 0,8) GEAR AND BRAKE OIL EPH/L		TUBE-BRAKE ASSY ("B" ROT.)	1
GEAR AND BRAKE OIL EPH 15/40 W MULTIGRADE (LT. 0,8) GEAR AND BRAKE OIL EPH/L		PLATE	1
15/40 W MULTIGRADE (LT. 0,8) GEAR AND BRAKE OIL EPH/L		WARNINGS LABEL	1
GEAR AND BRAKE OIL EPH/L		GEAR AND BRAKE OIL EPH	
,		15/40 W MULTIGRADE (LT. 0,8)	
15/40 W MULTIGRADE (LT. 0,9)		GEAR AND BRAKE OIL EPH/L	
		15/40 W MULTIGRADE (LT. 0,9)	









CONSUMABLES







10 CONSUMABLES





BT0908
OIL GRANULES



RED OXIDE PRIMER SPRAY PAINT



WHEEL SILVER SPRAY PAINT



TRANSPEN
PENETRATING OIL



BT0472 GALV SPRAY



BRAKE CLEANER



CHAIN/SCREW LUBE



EP2 GREASE (12.5KG)



BT0905 COPPER SLIP



LOCTITE 401 GLUE (3G)



CONSUMABLES



WELDING WIRE **BT0973** - 1.0MM (18KG) **BT0974** - 1.2MM ALI WELDING WIRE



BT3924

1.0MM 115MM
SLITTING DISC



BT0984

2.5MM 115MM
CUTTING DISC



BT0981 6.0MM 115MM GRINDING DISC



BT4584 40 GRIT 115MM FLAP PAD



BT3640 36 GRIT 115MM SANDING DISC



BT2638 60 GRIT 115MM SANDING DISC



BT0676
WELDING GAUNTLETS



BT0975
RIGGERS FURNITURE
HIDE GLOVES



MATRIX F GRIP GLOVE



BAG OF RAG



NITRILE GLOVES EXTRA LARGE , LARGE, MEDIUM, SMALL



SAFETY GLASSES







WHEELS, AXLES, SUSPENSION & BRAKES







11 WHEELS

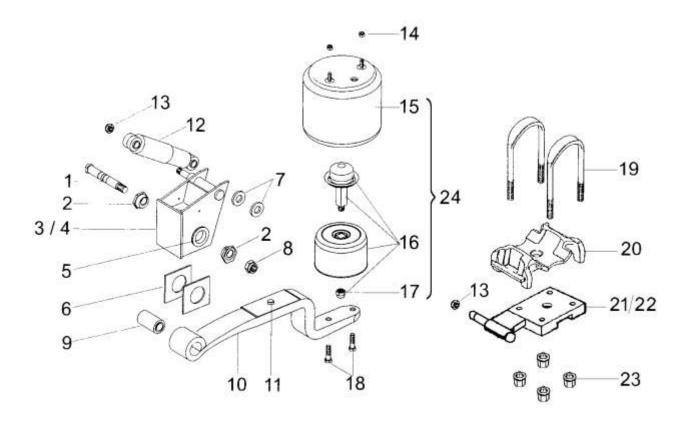


BT5230	(TE +12) 8 STUD - 22.5 X 9"
BT5500	(LOHR) 10 STUD 22.5 X 9" TRUCK RIM
BT4897	(TE +11) 8 STUD - 22.5 X 7.5"
BT5509	(TE) 8 STUD - 22.5 X 8.25" 65MM OFFSET
BT5184	(ROLFO / LOHR EHR300) 10 STUD - 22.5 X 7.5"
BT4885	(TE +11) 8 STUD - 22.5 X 9"
BT5185	10 STUD - 9" (LOHR EHR300)
BT5185/1	BELLE / ROLFO 10 STUD - 22.5 X7.5"



AXLES, SUSPENSION & BRAKES

SAE SUSPENSION PRE NOV 2005

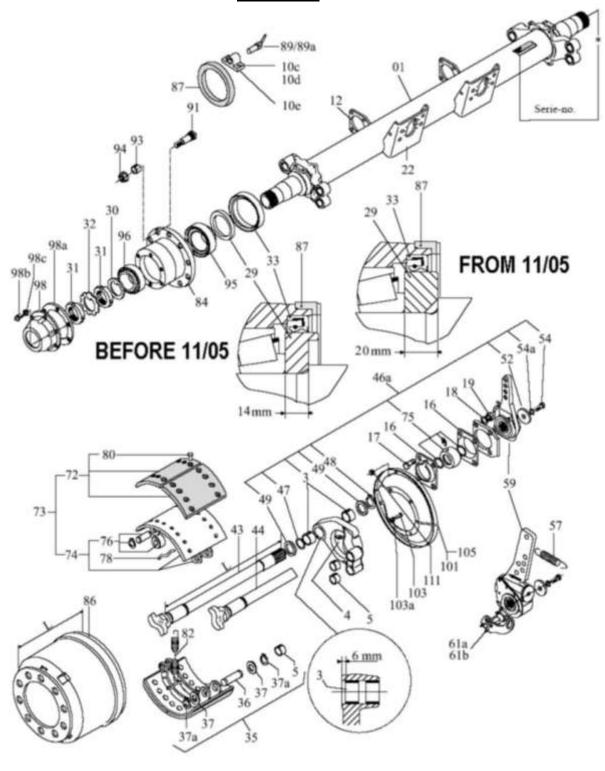


ITEM	PART No.	QTY	DESCRIPTION	ITEM	PART No.	QTY	DESCRIPTION
1	BT4949	2	SPRING EYE PIN	13	BT4960	4	LOCKNUT
2	BT4950	4	ECCENTRIC BUSH	14	BT4961	4	BELLOW NUT M12
3	BT4951	1	FRONT BRACKET LH	15	BT4962	2	BELLOW SERVICE ASSY
4	BT4952	1	FRONT BRACKET RH	16	BT4963	2	PISTON ASSEMBLY
5	BT4953	4	CONICAL BUSH	17	BT4960	2	LOCK NUT
6	BT4954	4	WEAR PLATE	18	BT4964	4	M16 BOLT GR.10.9
7	BT4955	4	SPACER	19	BT4965	4	U BOLT 280 LONG M22 X 1.5
8	BT4956	2	NUT SPRING EYE PIN	20	BT4966	2	AXLE SEAT
9	BT4957	2	SPRING EYE BUSH	21	BT4967	1	AXLE BOTTOM PLT LH
10	BT4958	2	SPRING TRAILER 42.35/35.1	22	BT4968	1	AXLE BOTTOM PLT RH
11	BT4949	2	SPRING CENTRE BUTTON	23	BT4931	8	U BOLT NUT M22 X 1,5
12	BT4901	2	SHOCK ABSORBER				



AXLES, SUSPENSION & BRAKES

SAE AXLE





CAM SHAFT

REPAIR KIT





























































'C' SPANNER







12.3



BT4946 AIRBAG



BT0321 AIRBAG



BT4910 STD WHEEL COVER (1080MM DIA)



BT4886 WHEEL COVER (1040 MM DIA)



BT4590 RIDE HEIGHT VALVE



BT4947
ABS EXCITER RING




BT5034

ANCHOR PIN BUSH



BT0100 OFFSET U BOLT



BT0098

AXLE WRAPPER



BT0099 AXLE PAD



BT0254
SHOCK ABSORBER
BUSH



BT0083
SHOCK ABSORBER



BT0562 SHORT SHOCK BOLT



LONG SHOCK BOLT



BT4264 SHOCK NUT



BT5277 U BOLT (EHR 300)

Belle

T: 01371 876111 / E: Sales@belletrailers.co.uk



BT5276 U BOLT (EURO LOHR)



BT4714 12 X 2 TALL AIRBAG C/W



BT5091 12 X 3 TALL AIRBAG C/W



BT1116 12 X 2 TALL AIRBAG C/W



BT1337 SPRING EYE BUSH



BT2958 SPRING EYE WASHER



BT4717 LOLLYPOP WASHER



BT4718

SPRING EYE
BOLT



BT4720 SPRING EYE NUT



BT4721
SHOCK ABSORBER
(EURO LOHR)



BT4723 SHOCK ABS BOLT M24 X 130



BT4724 SHOCK ABS WASHER M24



SHOCK ABS NUT M24



BT5234 SHOCK ABSORBER (EHR300)



SHOCKN ABS BOLT M20 X 120



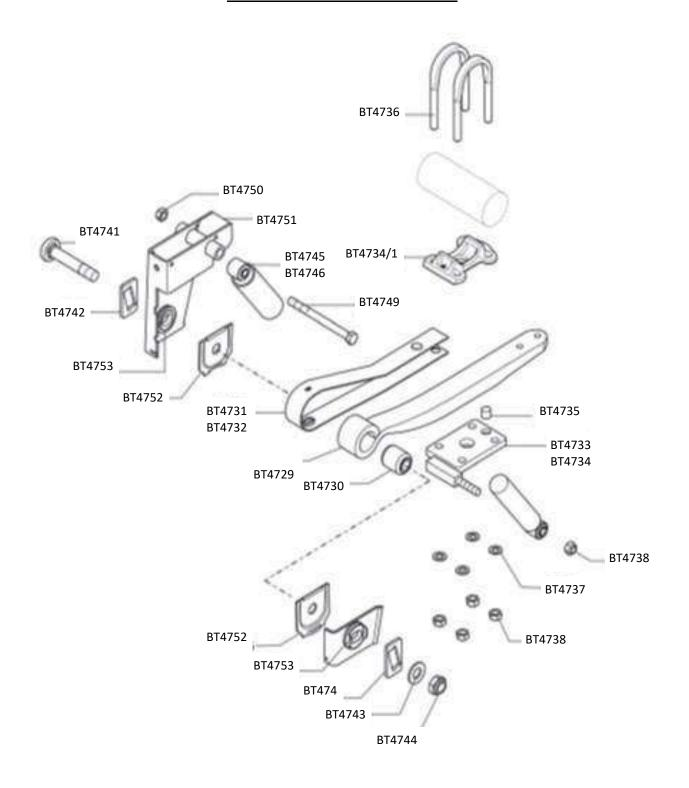
BT4727 SHOCK ABS WASHER M20



SHOCK ABS NUT



BELLE VAN CARRIER R & D



BELLE VAN CARRIER R & D

BT4730 BUSH BT4731 LOCKING PLATE (INCLUDING ITEM BT4732) BT4732 PLUG BT4733 SPRING PLATE BT4734 SPRING PLATE BT4735 BOLT BT4736 SPRING 'U' BOLT (FLATTENED) BT4737 DISC
BT4732 PLUG BT4733 SPRING PLATE BT4734 SPRING PLATE BT4735 BOLT BT4736 SPRING 'U' BOLT (FLATTENED)
BT4733 SPRING PLATE BT4734 SPRING PLATE BT4735 BOLT BT4736 SPRING 'U' BOLT (FLATTENED)
BT4734 SPRING PLATE BT4735 BOLT BT4736 SPRING 'U' BOLT (FLATTENED)
BT4735 BOLT BT4736 SPRING 'U' BOLT (FLATTENED)
BT4736 SPRING 'U' BOLT (FLATTENED)
BT4737 DISC
BT4738 LOCK NUT
BT4739 REPAIR KIT SPRING PIVOT BOLT BEARING, SPRING BOLT M24 (ITEM BT4741, BT4742, BT474 BT4752)
BT4740 SPRING BOLT ASSEMBLY ITEM BT4741, BT4742, BT4743, BT4744, BT4752
BT4741 SPRING BOLT
BT4742 PLATE (ADJUSTING PLATE)
BT4743 DISC
BT4744 LOCK NUT
SHOCK ABSORBER INC ITEM BT4747, BT4748. READ OFF THE CODE NUMBER FROM THE SHOCK ABSORBER. REPLACE SHOCK ABSORBERS ON AXLE AS COMPLETE SET.
SHOCK ABSORBER INC ITEM BT4747, BT4748. READ OFF THE CODE NUMBER FROM THE SHOCK ABSORBER. REPLACE SHOCK ABSORBERS ON AXLE AS COMPLETE SET.
BT4747 BUSH FOR BOGE SHOCK ABSORBER
BT4748 RUBBER BUMP STOP FOR BOGE SHOCK ABSORBER
BT4749 HEXAGON SCREW
BT4750 LOCK NUT
BT4751 HANGER BRACKET, ADJUSTABLE (SLOTTED BUSH), LOOSE WEARING PLATE INCL ITEM BT47
BT4752 SHAPED PLATE
BT4753 BUSH





SELF SEALING VALVE

METRIC - BT0256



FEMALE 'CA' COUPLING

METRIC - BT0188



SELF SEALING VALVE

METRIC—BT0186

IMPERIAL-BT0185



BRASS STRAIGHT CONNECTOR

BT1607 - 8MM BT7755 - 10M

BT1611 - 15MM

BT1612 - 16MM



BRASS TEE CONNECTOR

BT2159 - 8MM

BT1616 - 10MM

BT1617 - 12MM

BT1957 - 15MM

BT8571 - 16MM



BRASS ELBOW CONNECTOR

BT7687 - 8MM

BT1946 - 10MM

BT7728 - 12MM

BT7544 - 15MM

BT8589 - 16MM



BRASS ELBOW ADAPTOR

BT8586 - 8MM TO M12 THREAD BT8581 - 8MM TO M22 THREAD BT2195 - 10MM TO M16 THREAD BT8580 - 12MM TO M 16 THREAD BT8584 - 16MM TO M16 THREAD BT8587 - 8MM TO M16 THREAD BT8585 - 10MM TO M12 THREAD

BRASS STRAIGHT ADAPTOR

BT1302 - 8MM TO M12 THREAD

BT1303 - 8MM TO M22 THREAD

BT 2193 - 10MM TO M16 THREAD

BT8574 - 12MM TO M12 THREAD

BT8573 - 12MM TO M22 THREAD

BT5225 - 15MM TO M22 THREAD

BT8576 - 16MM TO M16 THREAD

BT8575 - 8MM TO M16 THREAD

BT8578 - 10MM TO M12 THREAD

BT2421 - 10MM TO M22 THREAD

BT8577 - 12MM TO M16 THREAD

BT5224 - 15MM TO M16 THREAD

BT7751 - 16MM TO M12 THREAD



THRUST WASHER AND 'O' RING

BT1637 - M12 WASHER

BT1797 - M12 'O' RING

BT1638 - M16 WASHER

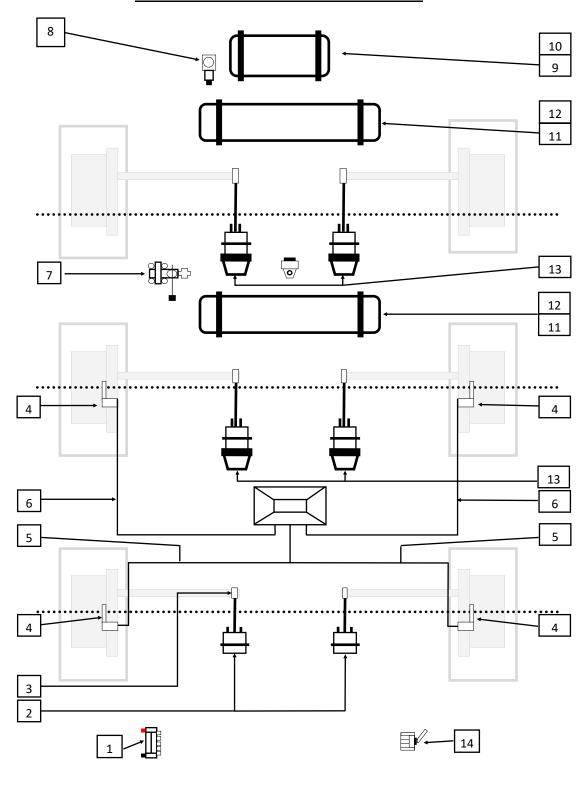
BT1798 - M12 'O' RING

BT1639 - M22 WASHER


BT1799 - M22 "O' RING



TYPICAL TRAILER BRAKE LAYOUT













LEAD - 1.85MTR



















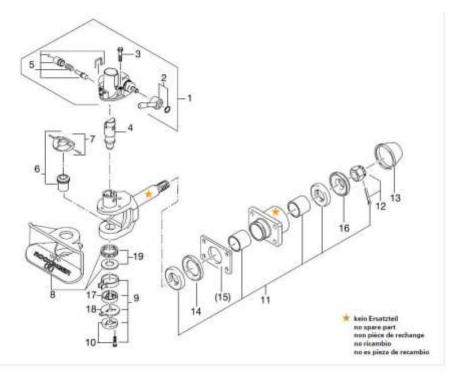








ROCKINGER TYPE 500



os.	Alan A	ROE	**	Pas.	A B	ROE	***
01	RithoxAxx2	70849	1	11	4.5	25477	1
01	R0xxxAxx4	71619KA	1	11	6	25345	1
01	R0xxxBxx4	71619KB	1	12	3	56111	1
02	Rithon/Annov2	50044	1	12	3 4.5	56111 56112	1
02	ROxxxAxxxx4	50257	1	12 12 12 13		56102	1
02:	ROsooBoood	70735	1	13	3	25254	1
	10000000000000000000000000000000000000	30269	1	13	4,5,6	25347	1
00 04 05 06		47081	1	14	3	44160	1
15		70925	1	14 14	4,5	44161	1
16	*	53490	1	14	6	44121	Ť
ME 17	**	53536	1	15	62, 84	59144	1
17	•	70850	1	15 16	3	59279	1
17	**	70851	1	16	4.5	59200	1
18		46111	1	16	4,5	59141	1
16		46138	1	16 16 17 18		53467	1
19		65693	1	18		65626	1
0		30358	1	19		25479	1
17 18 18 19 10	3	25476	1				



BT3756

COUPLING PIN
(ITEM 4)



BOTTOM BUSH KIT (ITEM 6)



BOTTOM PLATE (ITEM 7)

BT4909



BT1760 TOWING EYE BUSH



BT5496

HEAVY DUTY

50MM TOWING EYE



13.0

T: 01371 876111 / E: Sales@belletrailers.co.uk

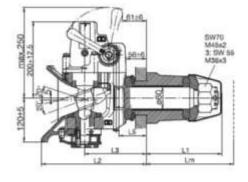
RO*500 - 50 mm

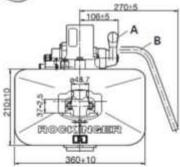
- Standardkupplung
- Standard hitch
- Crochet standard
- III Gancio di traino standard
- Enganche estándar

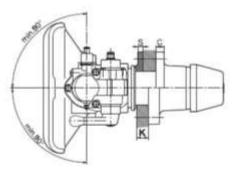




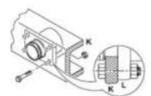
a = 50 mm DIN 74053, 94/20/CE ISO 1102, ROE57005











	L1 (mm)	L2 (mm)	L3 (mm)	Lm (mm)	(mm)	S (mm)
3	168	295	165	min. 180	22,0	
4/5	168	290	170	min. 245	23,5	
61	209	290	170	min. 295	30,5	
62	206	293	173	min. 285	27,5	

A 28	a (snm)	b (mm)	c (mm)	d (mm)	e (mm)	(mm)
3	120,0	55,0	155,0	90,0	15,0	74,0
4	140,0	80,0	180,0	120,0	17,0	84,0
5/6	160.0	100,0	200.0	140,0	21,0	94,0

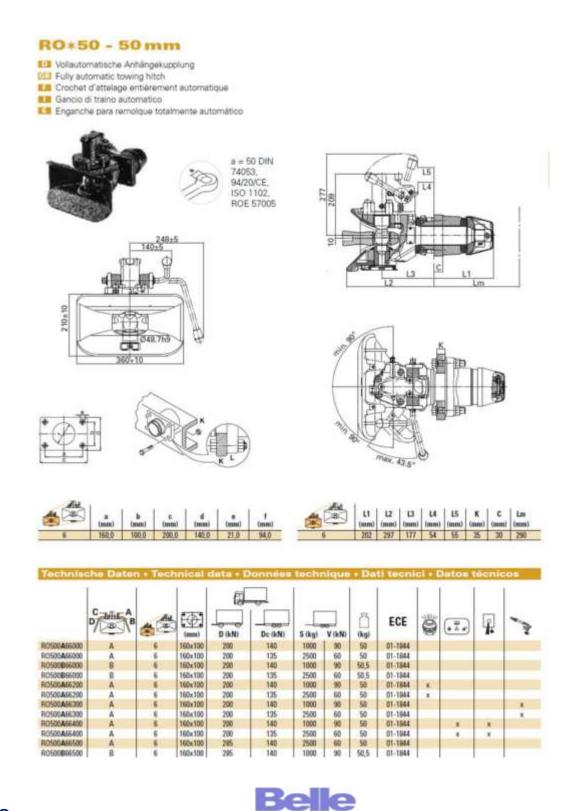
M. 8				
	K (mm)	K (mm)		
3/61	11-32	max. 32		
4/5/62	11-35	max. 35		

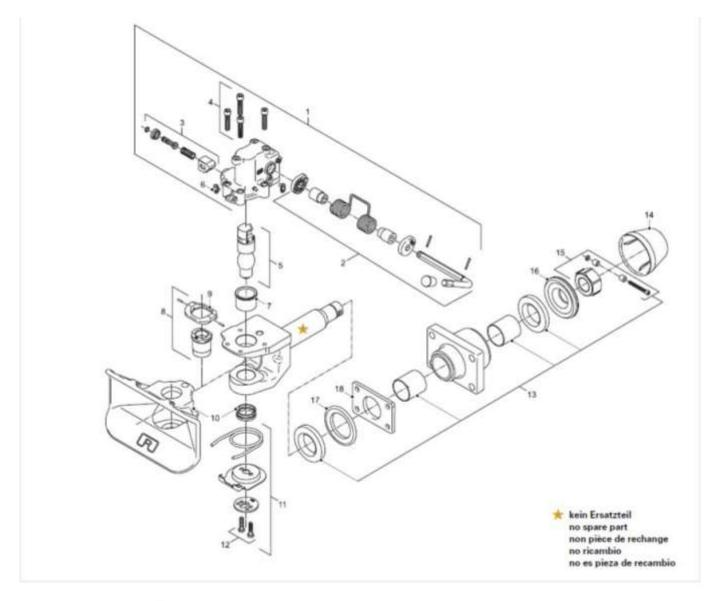
Technische Daten • Technical data • Données technique • Dati tecnici • Datos técnicos

A B	Ale Ale	*					B	e1	å	P
8 /B		(mm)	D (kN)	Dc (kN)	S (kg)	V (kN)	(kg)	61	And	1.
R0500A31002	3	120 x 55	70	70,0	700	24,0	32,0	00-0355		
RO500A41002	4	140 x 80	100	91,5	1000	31,2	37,0	00-0354		
R0500A50004	5	160 x 100	130	90,0	1000	35,0	38,0	00-0353		
R0500A61002	6	160 x 100	190	135,0	1000	72,5	43,0	00-0012		
R0500B61002	6	160 x 100	190	135,0	1000	72,5	43,0	00-0012		
R0500A62002	- 6	160 x 100	190	135,0	1000	72,5	43,0	00-0012		



ROCKINGER TYPE RO50

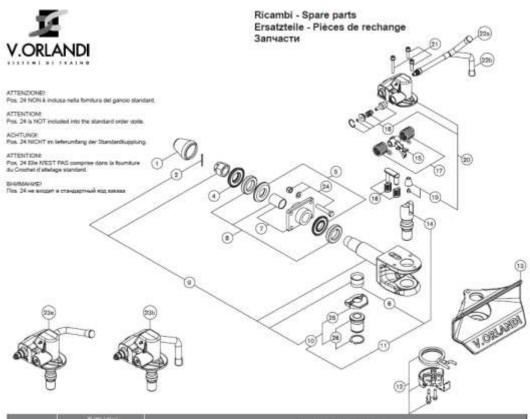




Pos.	AB B	ROE	****	Pos.	A B	ROE	
01	R0xxx A xxxx	71442A	1	07		53604	1
01	R0xxxBxxxxxx	71442B	1	07 08 09 10		53637	1
01	R0xxxBxx530	717948	1	09		59428	1
02	R0xxx A xxxxx	71644A	1	10		46145	1
02	ROxxxBxxxxx	716448	1	11		71331	1
02	R0xxxBxx530	71800	1	12		30486	1
03		27009	1	13		71801	1
84		30417	1	14		25347	1
05		47151	1	15		71802	1
02 02 03 04 05 05		47130	1	15 16		59393	1
06		25558	1	17		44177	1



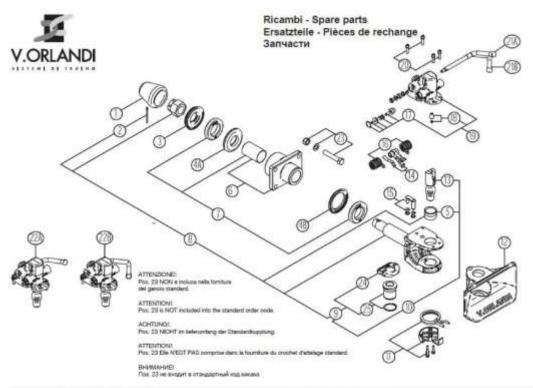
V.Orlandi E40



POS.	All types		ур – Туре – Тин		
	Toth i tip: All types Alle Types Tous les types Dec ratio	E 403	E 404	E 405	E 406
1	RG00034				
2	RG00064	13			
4		RG00076	RG00175	RG00175	AG00175
5		RG00216	RG00189	PG00189	RG00189
6	FIG00149	- 380000	33459	73.053333	Y/V/2555
7		PG00182	RG00195	FIG00192	RG00192
8		PG00217	FIG00183	PG00183	RG00183
9	RG00494	- 1			
10	RG00495	-1			
11	RG00303				
12	PG00529				
13	FIG00304	73	9		
14	RG00305				
15	RG00306	- 1	8		
76	RG00307				
17	RG00308	5	3		
18	RG00309		9		
19	RG00310	- 1			
20	RG00311				
20s	PIG00355	13			
21	RG00312		9		
22a	RG00186				
22b	RG00187				
23a	RG00313	13			
23as	RG00353	9			
23b	RG00314				
23bs	RG00354				
24		RG00130	RG00131	RG00132	BG00132
25	RG00315	1777-7-1			7.7.4
26	P/G00498				



V.Orlandi E50



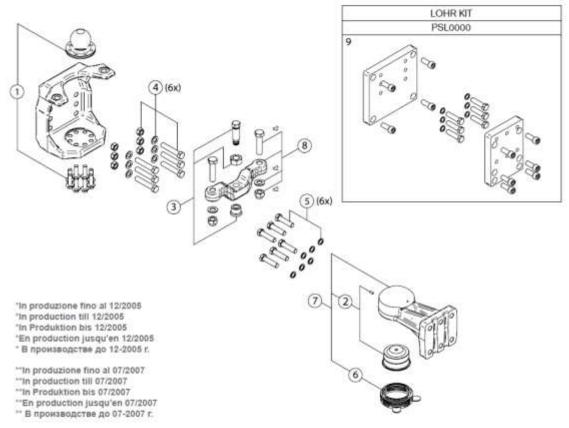
000	Turth i tipi All typen All typen Tours led typen Dice tiental RIG00084						
POS.	Tous les types	E 503	E 504	E 505	E 506	E 509	E 510
1	RG00034						
2	RG00064						
3		RG00076	RG00175	RG00175	RG00175	RG00175	RG00175
4A		RG00216	RG00189	RG00189	1,000,000,000		
48		RG00216	RG00189	RG00189	RG00173	RG00173	RG00173
5	RG00088						
6		RG00182	RG00195	RG00192	RG00583	RG00352	RG00372
7		RG00217	RG00183	RG00183	RG00184	RG00184	RG00374
8 (2,5,8,9)		RG00196	RG00196	RG00196	RG00426	RG00426	RG00426
9M	RG00427				7909011		
9P	RG00428			100			
10	RG00199						
11	RG00529						
12	RG00193						
13	RG00190			- 0			
14	RG00188						1
15	RG00179		3			5	
16	RG00178						
17	RG00181			0.0			
18	RG00091						
19	RG00191		2				
20	RG00185			1			
21A	RG00186						
218	RG00187			. 9			
22A	RG00176						
228	RG00177			5		4	-
23		RG00130	RG00131	RG00132	RG00132	RG00132	RG00132
24M	RG00269					10-20-2	
24P	RG00270						
25	RG00433			- 6			7



V.Orlandi GS900



Ricambi - Spare parts Ersatzteile - Pièces de rechange Запчасти



POS.	Tutti i tipi Ali types	Tipo - Type - Typ - Type - Tem						
	Alle Typen Tous les types Des mattus	GS91100	GS91000**	GS90000*				
1		RG000467	RG00467	RG00322				
2	RG00323							
3		RG00468		RG00324				
4	RG00325							
5	RG00326							
6	RG00327							
7		RG00439	RG00439	RG00439				
8		RG00469		RG00330				
3+8		RG00489	RG00489	RG00488				
9	PSL0000							





E50 - TOWING EYE



R-700839
TOWING EYE BUSH



R-700856 WEARING PLATE



TOWING EYE PIN



LOWER JAW BUSH KIT



UPPER JAW BUSH



GS900 - SPOON COUPLING



R-**700850** TOW BALL



BRASS WEAR BUSH





SCREW & NUT KIT



PLATE & BOLT KIT





13

TOWING & SPEC FRAMES



BT4680 RUBBER CAP



BT5278

CASTLE NUT



BT5279
COUPLING
BOLT



BT5280 WASHER

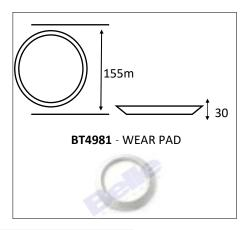


BT5281











BT1337
RADIUS ARM BUSH



BT5223 WEAR PAD



WEAR PAD



COTTER PIN



BT4984 AIRBAG



BT4725 NYLOC NUT





13.8

T: 01371 876111 / E: Sales@belletrailers.co.uk



FRAME BUSH






PIN 70MM DIA



COMPLETE SPEC FRAMES AVAILABLE, PLEASE CALL FOR MORE INFORMATION











WARNING MIND YOUR HEAD


PRESS AND HOLD RED AIR BUTTON TO RELEASE AIR LOCK


IN

SPEC

OUT

LABELS





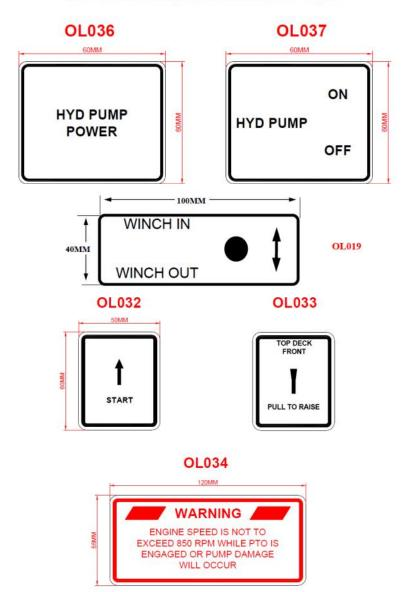


14 LABELS





SILVER BACKGROUND BLACK LETTERS / BORDER



14.0



LABELS

WHITE BACKROUND RED TEXT BORDER / DETAIL

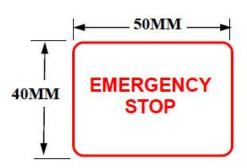






OL015

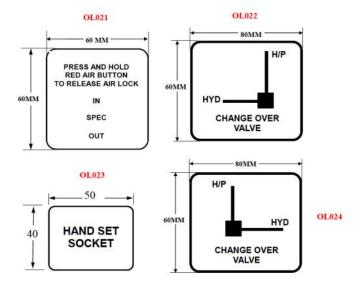
OL016





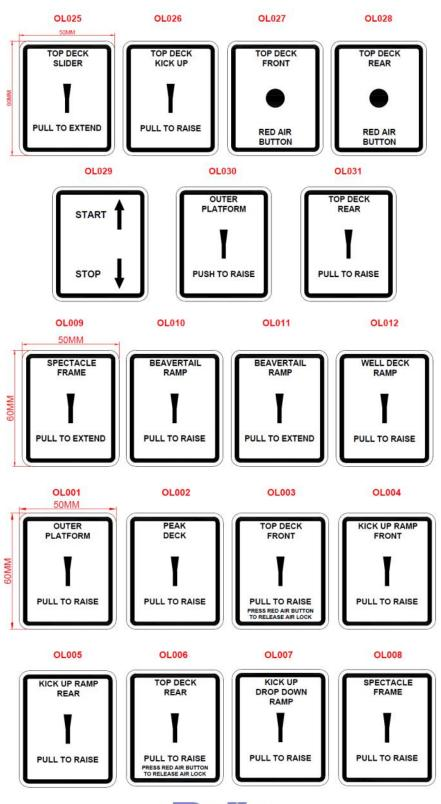
100MM WARNING BEFOR TILTING CAB:-1:INNER PEAK RAMP IN DOWN POSITION 90MM 2:FOLD DOWN FRONT CAB LADDER 3:RAISE OUTER PEAK 4:TILT CAB

OL018



14 LABELS

SILVER BACKGROUND BLACK LETTERS / BORDER















SPECIAL PARTS





15 SPECIAL PARTS

SKATE RACK & SKATES



SPILL BIN & BRACKET



CONE HOLDER & 3 CONES FIRE EXTINGUISHER BRACKET



UNDER RUN BARS



MOTORBIKE FRAME



15.0



BESPOKE FRONT LADDER



WHEEL FLIPS



TOWBALL & BRACKET



SIDE LADDER



SPEC FRAME



DECK DROP OUTS



15 SPECIAL PARTS

OPEN TRAILER





Beavertail Trailer - Ideal for extra wide vehicles and commercial applications. Specially designed for customers with wider and lower ground clearance cars, this trailer mixes heavy duty performance with classy good looks.

- Strong chassis construction, hot dip galvanised after fabrication for complete protection
- HD Cast Bradley hydraulically damped coupling with Bradley 'Doublelock' Anti-theft lock
- Auto reverse braking to all wheels
- Rubber in compression beam axles
- 13" wheels with 195/50 low profile tyres or 10" wheels with 195/55 tyres to minimise bed
 height
- Full front and rear lighting system all via sealed one piece loom
- Spare wheel + Tyre
- 8' (2.5m) PRG SureGrip loading ramps (longer ramps optional)
- 2 Speed Manual Winch
- Hydraulic Tilt Operation (Tilt Bed)
- Phenolic coated commercial decking



LIGHTWEIGHT STEEL LOADING RAMPS

REVOLUTIONARY DESIGN

DURABLE

LIGHTWEIGHT

HIGH YIELD









For over 40 years the Car Transporter Industry has used Aluminium for the manufacture of Car Transporter Loading ramps – Aluminium is used to reduce the weight allowing a driver to lift the ramps in and out of a Transporter easily.

Although Aluminium has traditionally been used it is not the most ideal material due to its inherent problem of age hardening, causing cracks and its limited durability.

Steel is a far superior material, however historically the industry has not been able to use it due to the increased weight.

Belle Trailers has now designed and patented a steel loading ramp which is stronger and lighter than Aluminium. This Steel loading ramp, which has now been in production and service for 12 months will change the Industry.

NEW BUILD TRANSPORTERS



INNOVATION FOR 2018/19

- NEW 8 CAR TOP DECK
- GALVANISED 2 RAM BEAVERTAIL RAMP, WITH IMPROVED LOADING ANGLE AND 3
 STAGE OPTION
 - GALVANISED KICK UP RAMP
 - RESHAPED TOP DECK FOR LOW SPOILER CARS
 - HANDRAIL SYSTEM ADDED TO TOP DECK REAR & CATWALK
 - LARGE WINCH ROLLER LENGTH INCREASED

2018 SEES THE LAUNCH OF OUR **FULLY GALVANISED**

TRANSPORTER RANGE

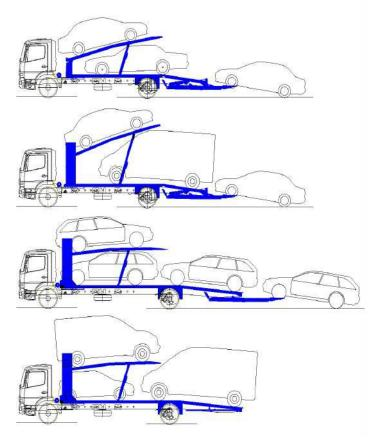
BENEFITS OF GALVANISING

- INCREASED LONGEVITY CONTINUALLY PROTECTING STEEL AGAINST CORROSIVE ELEMENTS.
- **ECONOMICAL** LESS MAINTENANCE
- LONGER BODY LIFE ENABLES BODY SWAPS, GIVING A SECOND LIFE
- SAFER DUE TO REDUCED CORROSION
- INHERINTLY NON SLIP





Belle 2/3/4 Car Transporter



Designed to replace a slide bed type transporter the Belle 2/3 car has a lower bed height and will operate in smaller spaces due to the hydraulic beavertail ramps.



- A fixed pivot point located behind the cab
- · High pillars

Both options are available with Hydraulic beavertail and adjustable spec frame, or fixed back end and manual loading ramps.

Please call for more information.



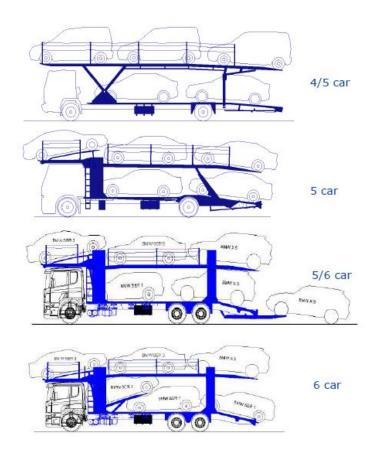


Chassis:

- Wheelbase 4.8 to 6.0 metres
- Sleeper or day cab
- 12 to 15 tonne
- PTO to be fitted by chassis supplier
- Belle to supply and fit pump



Belle 4/5/6 Car Transporter









4/5 Car- This transporter is suitable for the carriage of four medium sized cars and five small cars. The top deck can be lowered for larger vans

5/6 Car– The transporter is suitable for the carriage of five medium sized cars, there are two options to apply a sixth car on a spec frame or a kick up ramp behind the cab.

Beavertail ramp and spectacle frames are an option on these transporters.

Please call for more information

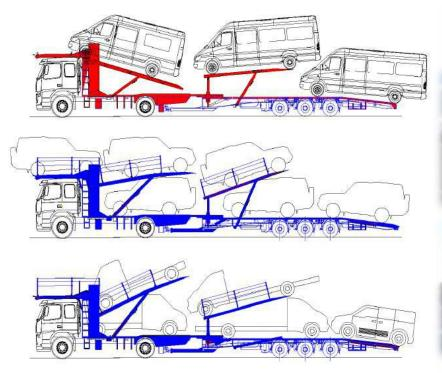
Chassis:

- Wheelbase 5.9 to 6.1 metres,
- Sleeper or day cab
- 8 tonne front axle
- PTO to be fitted by chassis supplier
- Belle to supply and fit pump



16.1

Belle 8 Car/Van Transporter









The Van carrier is suitable for the carriage of 8 various vehicles such as large cars, 4x4 vehicles and vans.

With fully lowering top decks this transporter has various transportation capabilities.

Please call us for more information.

Chassis

- Wheelbase 4.3 metres
- Sleeper or day cab
- 8 tonne front axle
- PTO be fitted by chassis
 Supplier
- Belle to supply and fit pump



16.2





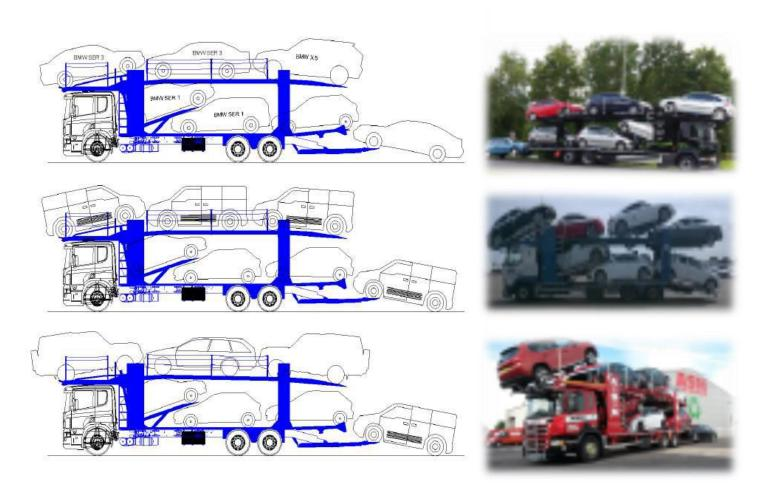




Belle

T: 01371 876111 / E: Sales@belletrailers.co.uk

Belle 7 Car Transporter



The transporter is suitable for the carriage of six medium sized cars plus a vehicle on the spec frame, achieving different ranges of loads.

All these transporters have an option for hydraulic beavertail or fixed with manual loading ramps.

Please call us for more information


Chassis:

- Wheelbase 5.9 to 6.1 metres,
- Sleeper or day cab
- 8 tonne front axle
- PTO to be fitted by chassis supplier
- Belle to supply and fit pump



16.4

Belle 8 Car Transporter



This transporter is suitable for the carriage of seven medium sized cars plus a vehicle on the spec frame, achieving different ranges of loads.

All these transporters have an option for hydraulic beavertail or fixed with manual loading ramps

Please call us for more information

Chassis:

- Wheelbase 5.9 to 6.1 metres,
- Sleeper or day cab
- 8 tonne front axle
- PTO to be fitted by chassis supplier
- Belle to supply and fit pump



16.5



Belle Rolfo Ego 11 car

The Belle Rolfo is very easy to load and unload and, thanks to the innovative configuration, marks the largest automotive payload available in the UK market place today. Due to continuous design and development and the feedback received from UK car carriers, the Belle Rolfo Ego continues to move with the times.

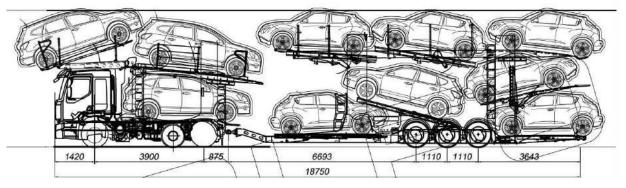
- Fully hot dip galvanised bodywork/decking
- High yield steel used in all decking and rigid superstructure
- BPW disc brakes to ensure safer braking
- Remote start/stop of tractor engine from trailer
- Ferry lashing points rigid and trailer
- Duplication of controls on the top rear rigid pillar
- Fully sliding top deck for easier load adjustment
- Ball coupling tow hitch
- Half-powered loading ramps with facility to pull in the last vehicle
- Height warning device trailer front pillar with in-cab beeper and light

Optional items:

- Wabco Opti-Turn helps reduce tyre consumption on trailer and reduces the turning circle
- Wabco Smart Board (mileage counter, axle load, brake lining wear, inclination)
- Fully powered loading skids
- Electro-hydraulic power pack

Saving money:

- Considerably reduced costs of body swap up to 70% if compared to a traditional painted Transporter
- Higher load factor, independent deck 9/10 allows easier adjustment and loading of larger vehicles
- Self locking cylinders: only three air locks to be operated and maintained
- Fuel saving with a tested start/stop of tractor engine
- Efficient hydraulic system allowing a low 650rpm with PTO engaged reducing fuel consumption while loading and unloading





16.6

T: 01371 876111 / E: Sales@belletrailers.co.uk